# Winter Horse Management Webinar Series

## Winter Facility Management 01.13.21



#### **Nondiscrimination Statement**

NDSU does not discriminate in its programs and activities on the basis of age, color, gender expression/identity, genetic information, marital status, national origin, participation in lawful offcampus activity, physical or mental disability, pregnancy, public assistance status, race, religion, sex, sexual orientation, spousal relationship to current employee, or veteran status, as applicable. Direct inquiries to Vice Provost, Title IX/ADA Coordinator, Old Main 201, (701) 231-7708, ndsu.eoaa@ndsu.edu.

NDSL

**FXTENSION** 



In accordance with Federal law and U.S. Department of Agriculture (USOA) civil rights regulations and policies, this institution is prohibited from discriminating on the basis of race, color, national origin, sex, age, disability, and reprisal or retailation for prior civil rights activity. (Not all prohibited bases apply to all programs.)

Program information may be made available in languages other than English. Persons with disabilities who require alternative means of communication for program information (e.g., Braille, large print, audiotape, and American Sign Language) should contact the responsible State or local Agency that administers the program or USDA's TARGET Center at (202) 720-2600 (voice and TTY) or contact USDA through the Federal Relay Service at (600) 877-4336.

To file a program discrimination complaint, a complainant should complaint a Form AD 3027. USDA Program Discrimination Complaint Form, which can be obtained online, from any USDA office, by calling (866) 632-9992, or by writing a letter addressed to USDA. The letter must contain the complainant's name, address, telephone number, and a written description of the alleged discriminatory action in sufficient detail to inform the Assistant Secretary for Civil Fights (ASCR) about the nature and date of an alleged civil rights violation. The completed AD-3027 form or letter must be submitted to USDA by:

#### mail:

U.S. Department of Agriculture Office of the Assistant Secretary for Civil Rights 1400 Independence Avenue, SW Washington, D.C. 20250-9410; or

(833) 256-1665 or (202) 690-7442;

one MARTAN AND INCOME NAMED IN COLUMN AND POST

program.intake@usda.gov. This institution is an equal opportunity provider. Conforme a la ley faderal y las políticas y regulaciones de derechos civiles del Departamento de Agricultura de los Estados Unidos (USDA), esta institución tiene prohibido discriminar por motivos de mza, color, origen nacional, sexo, edad, discopecidad, verganza o represaria por actividades realizadas en el pasado relacionadas con los derechos chriles (no todos los principios de prohibición aplican a todos los principios de prohibición aplican a todos los programas).

La información del programa puede estar disponible en otros idiomas además del rigide. Las personas con discapacidades que requieran medios de comunicación alternativos para obtener información aobre el programa (por ejemplo, Bralle, letra agrandada, grabación de sudio y languaje de señas amaricano) deban comunicarse con la agencia estatula o local responsable que administra el programa o con el TARGET Center del USDA al (200) 720-2600 (voz y TTY) o comunicarse con el USDA a través del Servicio Federal de Transmisión de Información al (300) 877-8329.

Para presentar una queja por discriminación en el programa, el reclamante debe completar un formulario AD 3027, Formulario de queja por discriminación del programa del USDA, que se puede obtener en línea, en cualquier oficina del USDA, tamando al (966) 612-0992, o escribiendo una carta dirigida al USDA. La carta debe contener el nombre, la dirección y el número de teléfono del reclamante, y una descripción escrita de la supuesta acción discriminatoria con suficiente detalle pera informar ni Diubecenstario de Derechos Chrise (ASCR, por sus siglas en Inglés) sobre la naturaleza y la fecha de la presunta violación de los derechos chrise. La carta o el formulario AD-3027 completado debe envirser al USDA por medio de:

correo postal: U.S. Department of Agriculture Office of the Assistant Secretary for Civil Rights.

1400 Independence Avenue, SW Washington, D.C. 20250-9410; o' fax: (830) 256-1665 o' (202) 690-7442; correo electrónice:

program.intake@usda.gov. Esta institución ofrece igualdad de oportunidades.

Note complementarie of formations 10:475-87 Service July 2019

## **Locations and Numbers**

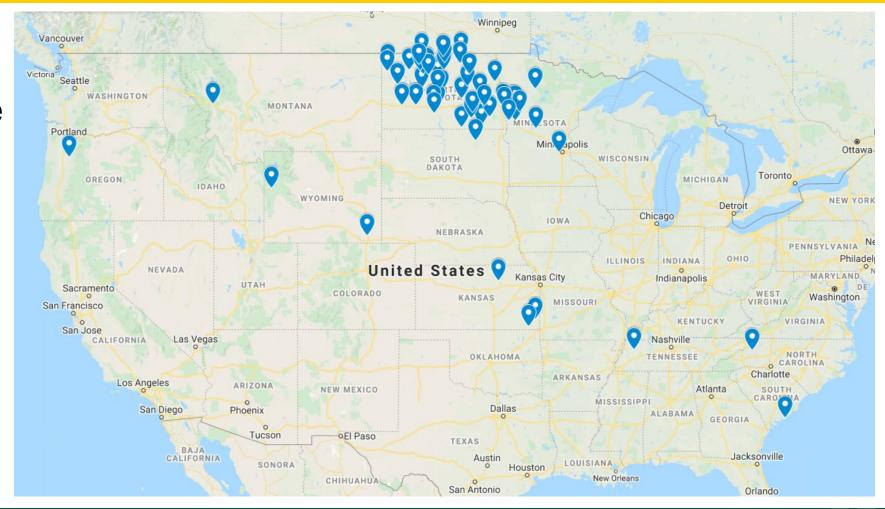
79 registered
– Germany/France

- # of Horses
  - 1-5

**NDSU** 

- 12-15
- 50-75

**EXTENSION** 





- Shane Kjellberg, PE, <u>k2s@daktel.com</u>
  - Structure management
- Mary Keena, <u>mary.keena@ndsu.edu</u>

– Winter manure management

- Paige Brummund, <a href="mailto:paige.f.brummund@ndsu.edu">paige.f.brummund@ndsu.edu</a>
  - Windbreaks, Fence maintenance, Bedding, Blanketing
- Rachel Wald, <u>r.wald@ndsu.edu</u>
  - Waterers, Feed access and pen maintenance, Horse care

# K<sub>2</sub>S Engineering, Inc. Established June 2003

- K2S Engineering Inc. is a small family owned engineering firm located near Ypsilanti, North Dakota.
- K2S specializes in Agricultural Engineering, and Environmental Consulting.
- The firm comprises of one Professional Engineer, Shane Kjellberg, and four engineering technicians, Jodi Kjellberg, Tonia Kjellberg, Seth Kjellberg and Cody Henne.

EXTENSION



# K<sub>2</sub>S Engineering, Inc.

 K<sub>2</sub>S Engineering focuses on sound design practices and getting those designs constructed. We work with the producer and the governing unit to get the best possible results for everyone involved. There is over 30 years combined experience in this area of engineering and environmental consulting.

• Licensed in ND, MN, SD, MT, WY, IA.





## **Pen Considerations**

NDSI

EXTENSION

- Individual pens sand base or rubber
- Lanes, traffic areas concrete
- Outdoor Pens earth base 3-5% slope
- Animal density horses 400-500 sq. ft. minimum
- Feeding/watering areas consider heavy use protection



# **Building Considerations**

- Materials Steel vs. Wood
- Orientation

NDSU


• Animal density

**FXTENSION** 

- Feeding/watering areas
- Lighting Natural and artificial



### **Rafter vs. Roof Truss**








## **Hoop Barn**

NDSU

EXTENSION





# **Engineering Considerations**

- Building Specifications
  - Wind & Snow Load ASCE 7-02
  - Foundation Analysis
  - Pre-engineered Buildings
  - Building Codes
  - Materials








# Engineering Considerations Continued

Quality
Control/Assurance







## **Operation & Management**

• Repairs, ventilation, maintenance







## **Manure Management**

- Manure management
- Manure removal during extreme conditions
- Moving frozen manure
- MANURE

Let's chat!

**FXTENSION** 

**NDSU** 

– Type in ideas



## **Manure Management Considerations**

- What kind of equipment do you have access to?
- Where are you going to stack it and why there?
- How will you manage it once it thaws?
  - Barn manure and pen manure
  - Can you do something now to save yourself some time and trouble later?
  - Composting
- Spreading

### **Barn Manure and Pen Manure**







NDSU EXTENSION

# Manure Stacking/Stockpiling Guidelines - ND

- Short-term Manure Stockpiles
  - Manure may **not** be stockpiled for **more than** nine months at short-term stockpile locations.
  - The same location cannot be used from year to year.
- Permanent Manure Stockpiles
  - Manure stockpiles for more than nine months must be stored at a permanent stockpile location.
  - Involves soil investigation and regulatory oversight.

# **Stockpiling Site Selection**

 Sandy soils have rapid permeability that allows nitrate to move quickly through the soil to ground water (leaching), while loamy or clayey soils have slower permeability that helps retain nitrate in the soil profile.

• Depth to ground water and location of surface water



# **Stockpiling Site Selection**

Manure stockpiles may not be located:

- In gravel pits, or any other excavations;
- Along streams or lakes;
- Within a flood plain; or,
- Within 50 feet of a private water supply well or 100 feet of a public water supply well

Can be covered with plastic to reduce odors and flies

– Anchor securely!



# Composting

- Mixture of organic residues
  - Piled
  - Mixed
  - Moistened

**FXTENSION** 

- Thermophilic decomposition
- Results

NDSU



 Crumbly, low odor, stable nutrient-rich soil amendment that lacks weed seeds, pathogens, and has decreased 50-65% in volume.

- Moisture
  - 40-65% of pore space
  - "wet rag test"

- Temperature
  - Ideal = 131° F for 15 days
  - Kills pathogens
  - Kills weed seeds







## Mixing Tools

- Payloader
- Front-end loader
- Skid-steer
- Turner
  - Eco-mixer for smaller scale operations
- Pitchfork

- Mixing
  - Helps maintain temperature
  - > 5% of pore space =  $O_2$
  - 10 days to 2 weeks
- When is it done?
  - Temperature no longer spikes after turning
  - As little as 6 weeks or up to 6 months
  - Depends...



- Now what?
  - Let your pile cure until it reaches ambient temperature
- Nutrient considerations
  - Stable source of N
    - ~20% available vs. 50% in fresh manure
- Spread at agronomic rates as fertilizer.



## **Working With a Custom Manure Hauler**



NDSU EXTENSION

## **ND Custom Manure Hauler Equipment Examples**







# **At-home Spreading Options**

- Small, pull type, ground driven spreader
- Pulled by ATV, lawn mower, horse
- Examples:
  - ABI Classic Spreader
  - Loyal Manure Spreader
  - Newer Spreader 225

head ground capacity vehicle spreading variable shredding

# **Bushels/Ton of Manure**

- 1 bu./1.25 ft<sup>3</sup>
- 1.0 ft<sup>3</sup>/7.5 gal
- 1 gal/8.3 lbs.

**FXTENSION** 

**NDSU** 

• 2000 lbs./1 ton

• 26 bushels/ton manure



 Recall – one horse produces approx. 1 ton manure/month or 12 tons manure/year = 312 bushels.

## **At-home Spreader Examples**





## **Windbreaks**

- Permanent or Portable
  - Tree rows
  - Wood fencing
  - Straw bales
  - Slope of land
- Safety:

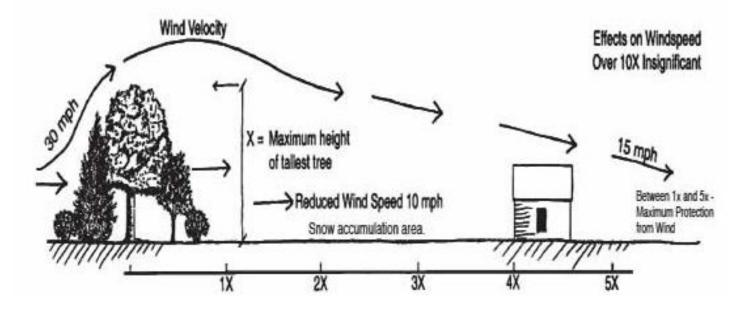
**NDSU** 

- Smooth edges
- Size of gaps

**EXTENSION** 

- Proximity to feed/water

#### An Example of the Effects of a Windbreak on Wind Speed.



## **Windbreak Variations**











NDSU EXTENSION

# **Blanketing**

- May be needed if:
  - No shelter available
  - Poor BCS
  - Very old or young
  - Cold and wet conditions
  - Not acclimated to cold climate
  - Body clipped

**FXTENSION** 

NDSU

- Kept under lights

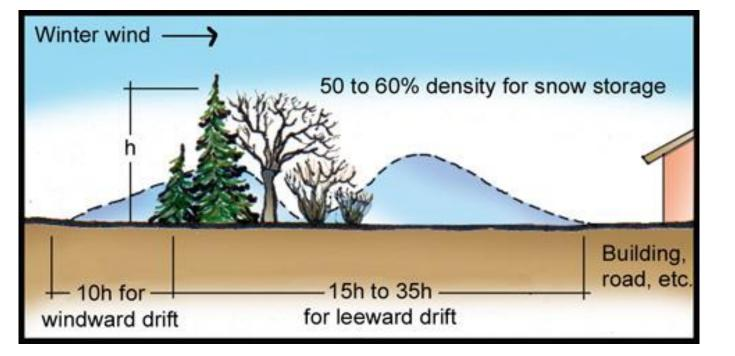


- Hair coat continues to grow until the winter solstice in December
- Hair coat traps warm air against body
  - Blanketing can flatten hair and decrease insulation effect
  - Need appropriate insulation rating

## **Snow Drift Physics**

NDSU


EXTENSION







## **Winter Fence Maintenance**









# Bedding

- Insulates against frozen ground (12" deep)
- Keeps animal clean
- Common materials in ND
  - Straw (wheat, oat, barley, flax)
  - Wood (chips, shavings, saw dust, pellets)
  - Other (peat moss, newspaper shreds, corn stalk shreds, dried compost, sand)
- Location of use

**FXTENSION** 

NDSU

- Inside vs. Outside



## **Waterers**

- Check daily
- Heat tape

NDSU

• Tank Heater

EXTENSION

Protected from prevailing winds



https://www.nelsonmfg.com/



## **Feed Access/Pen Maintenance**

- Access to feed, water and shelter
- Keep feed away from the windbreaks to prevent snow from drifting too deep
- Higher location in the pen with close proximity to water
- Snow removal may be necessary for adequate space and safety of the herd
- Regular maintenance will help paddocks drain and dry faster in the spring

# **Preparing for Winter Storms**

- Make sure there is enough forage available
- Safe path to the barn if you need to feed
- Have a generator available with 3 days of fuel to run:
  - Heating systems
  - Water pumps or waterers
  - Lighting



# **Horse Care**

Snowballs

NDSU

- Maintain regular foot care throughout the winter
- Pick their feet regularly
- Exercising in Cold
  - Use common sense
  - Do not over work

**FXTENSION** 

- Cool them down properly and out of the wind
- Make sure they aren't hot or wet before turning back out



#### Resources

- Composting Animal Manures: A guide to the process and management of animal manure compost
  - https://www.ag.ndsu.edu/publications/livestock/composting-animal-manures-a-guide-to-the-process-and-management-of-animal-manure-compost
- 2020 Manure Composting Workshop
  - https://www.ag.ndsu.edu/lem/2020-manure-composting-workshop
- NDSU Extension Horse Management Webinars
  - <u>https://www.ag.ndsu.edu/lem/horse-management-webinars</u>
  - Manure Management Webinar
    - https://www.youtube.com/watch?v=Yw0leiyTFFk&feature=youtu.be
- 8 Step Process for Developing a Horse Manure Management Plan from Michigan State University Extension
  - https://www.canr.msu.edu/news/an-8-step-process-for-developing-a-horse-manure-management-plan-part-1
- Horse Care and Management
  - https://extension.umn.edu/horse/horse-care-and-management
- Windbreaks for Livestock Operations
  - https://digitalcommons.unl.edu/cgi/viewcontent.cgi?article=1124&context=natrespapers
- Livestock Buildings and Facilities After a Severe Winter
  - https://www.ag.ndsu.edu/winterstorm/winter-storm-information-farm-and-ranch-information1/farm-and-ranch-information-cattle/livestock-buildings-and-facilities-after-asevere-winter
- Horse Pastures and Facilities
  - https://extension.umn.edu/horse/horse-pastures-and-facilities#safety-1242160
- K2S YouTube Channel
  - https://www.youtube.com/channel/UCdpmXe6XsvIfcgI2RP6cQcw

