Agricultural Markets Situation and Outlook

March 11, 2021



Use the Q&A tool to ask questions



Rising Fertilizer Costs and

Stimulus Round 3

Bryon Parman

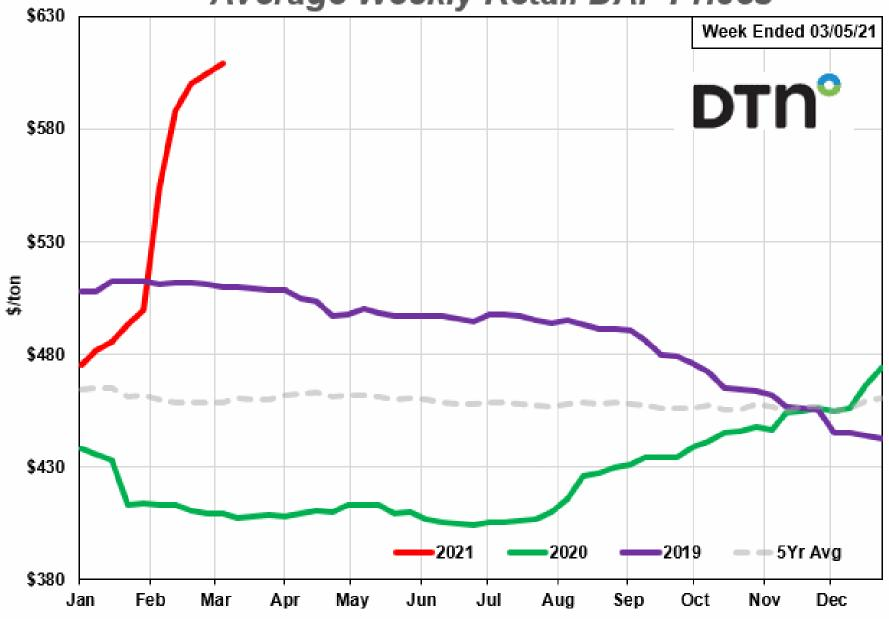
Cell – 701-261-5919

Bryon.Parman@ndsu.edu





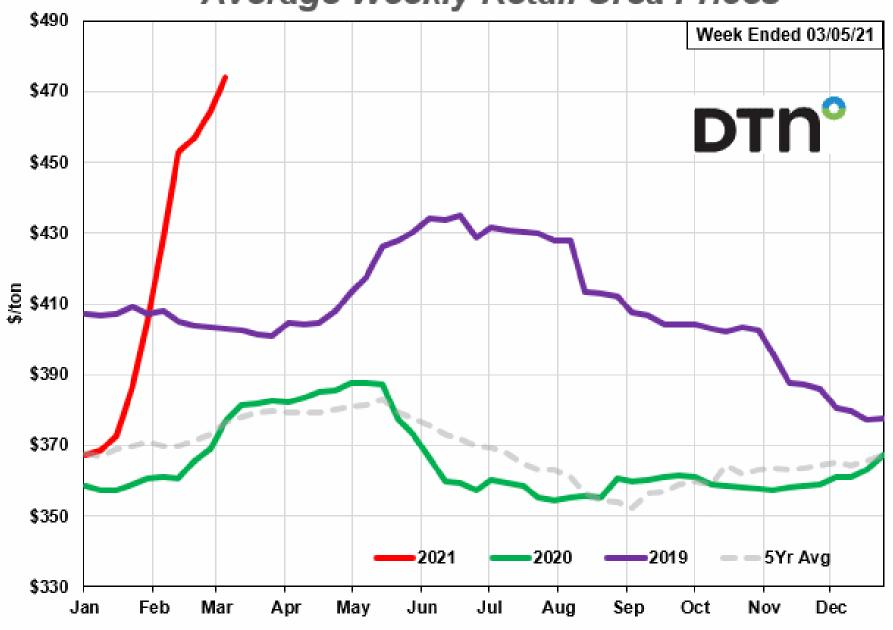
Average Weekly Retail DAP Prices

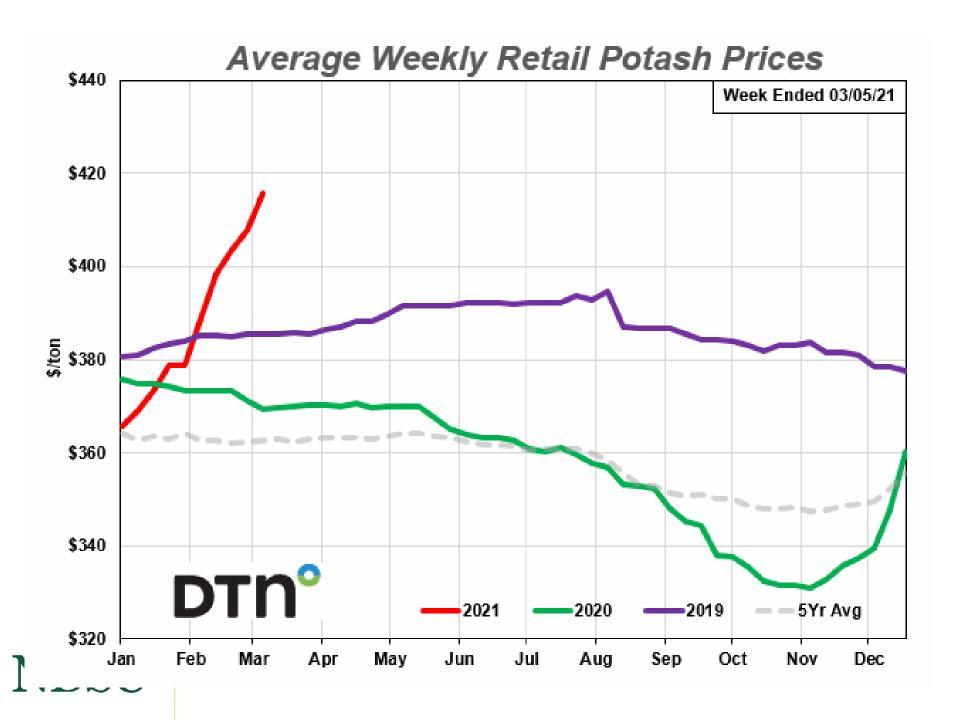


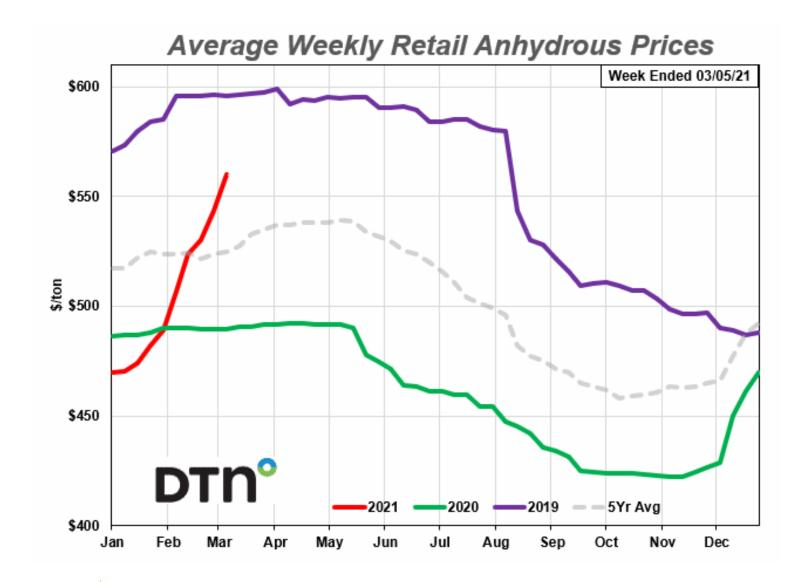


Average Weekly Retail MAP Prices \$700 Week Ended 03/05/21 DTN \$650 \$600 **5** \$550 \$500 ~---\$450 **-2019** 2021 2020 — 5Yr Avg \$400 Feb Mar Apr May Jun Jul Sep Oct Dec Jan Aug Nov

Average Weekly Retail Urea Prices









Recent Paper Suggests Anhydrous could go over \$600 per ton

- Ibendahl believes prices could continue to rise through the fall.
 - model predicts national anhydrous ammonia prices could reach \$600 per ton before falling off some in the fall.
 - In some places it is already well above \$600 per ton
- I believe this will push UREA close to \$550 per ton



MINNESOTA	High	Low	Avg	prev	Chg	#
Anhydrous	615	505	607	533	74.29	14
UAN 32%	350	240	342	301	40.86	14
Urea	490	321	467	439	27.95	22
DAP 18-46- 00	650	525	623	590	33.33	6
MAP 11-52- 00	730	695	702	677	24.38	16
Potash	450	380	426	411	15.00	22
Starter 10- 34-00	585	585	585	500	85.00	13



What else is in 3rd Stimulus Package

- \$1,400 checks per individual making less than \$75k, or married couples making less than \$150k
 - This includes dependent children
 - Family of 4 w/ kids gets \$5,600
- \$2,000 child tax cred moved to \$3,000 per child
- For children under 6, Credit moves to \$3,600
- Extending the federal unemployment benefits to Sept 6th (\$300 on top of the state unemp. Benefits rate)



Concerns over inflationary Pressure

- Investors worried new stimulus money will cause inflation
- Bond prices for longer term bonds at current interest rates fall
- Bond yields move inversely to bond prices (since the interest payment rate is fixed)

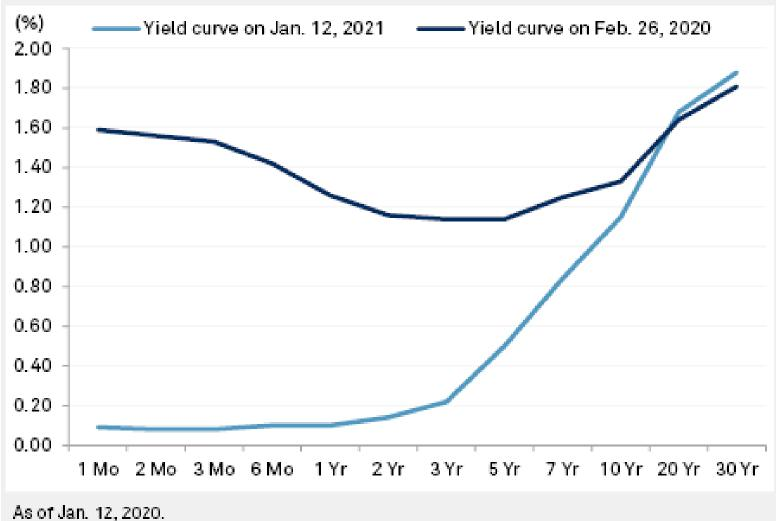


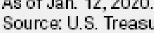
FED Tweaking its bond buying program

- Operation Twist
 - Fed unloading many of its shorter term bonds and buying up longer term T-Bonds
 - 10 year notes



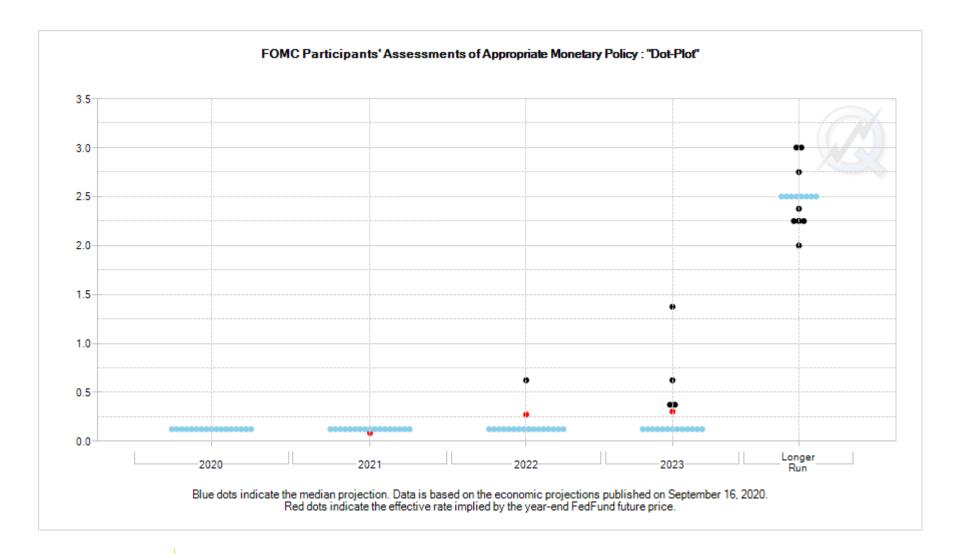
US Treasury yield curve steepens dramatically since start of pandemic





Source: U.S. Treasury Department







Ad Hoc Payments the last 3 years

- 2018 MFP 1 Total Payout
 - Approximately \$9,000,000,000 (Billion)
- 2019 MFP 2 Total Payout
 - Approximately \$14,3000,000,000 (Billion)
- 2020 CFAP 1
 - Approximately \$10,200,000,000 (Billion)
- 2020 CFAP 2
 - Approximately \$14,000,000,000 (Billion)



Other Notes

- NDSU crop compare tool
- NDSU ARC-PLC Calculator
- NDSU ARC-IC Tool
- Nitrogen Decision Tool
- PP Analysis
- Grain Storage Costs
 - https://www.ag.ndsu.edu/farmmanagement/tools



Be Prepared for Price Volatility

Frayne Olson

Crop Economist/ Marketing Specialist

frayne.olson@ndsu.edu

701-231-7377 (o)

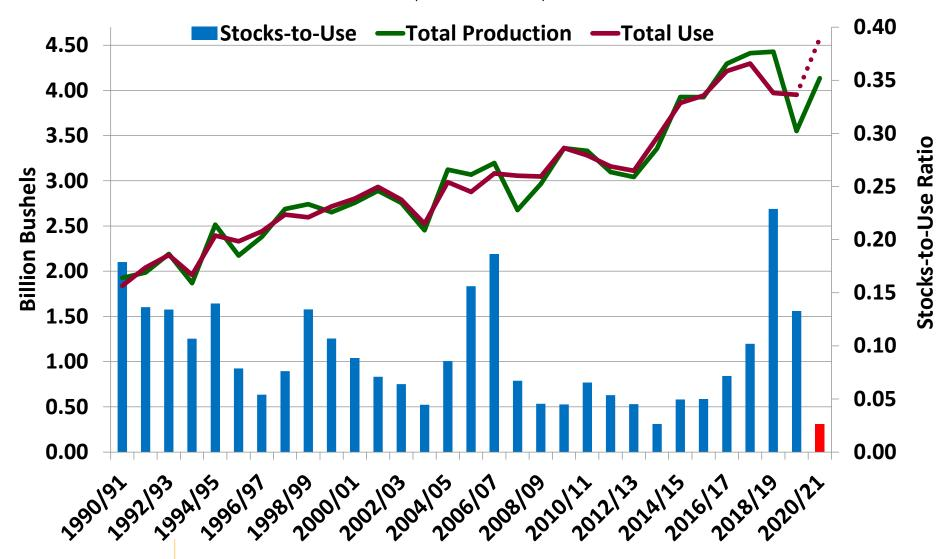
701-715-3673 (c)





U.S. Soybean – Total Prod. & Use

(Billion Bushels)





EXTENSION AGRIBUSINESS

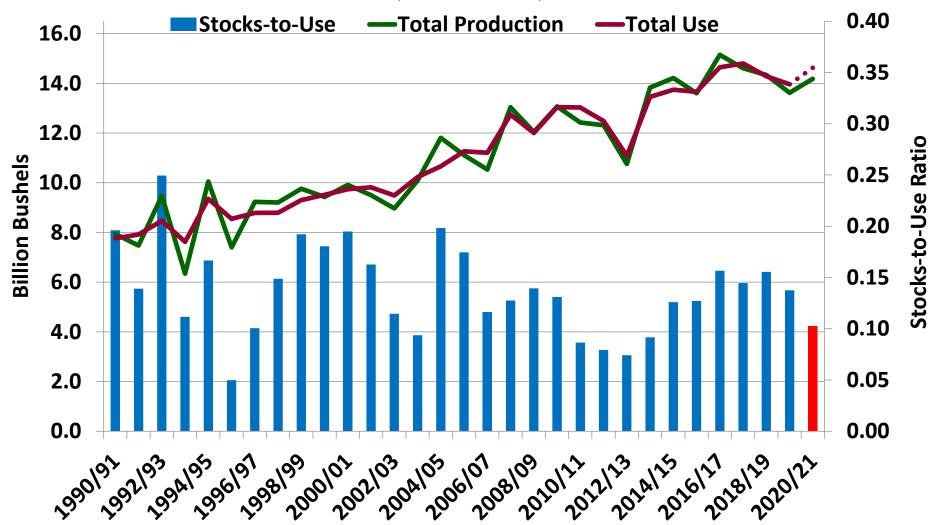
Nearby CBOT Soybean Prices





U.S. Corn – Total Production & Use

(Billion Bushels)





EXTENSION AGRIBUSINESS

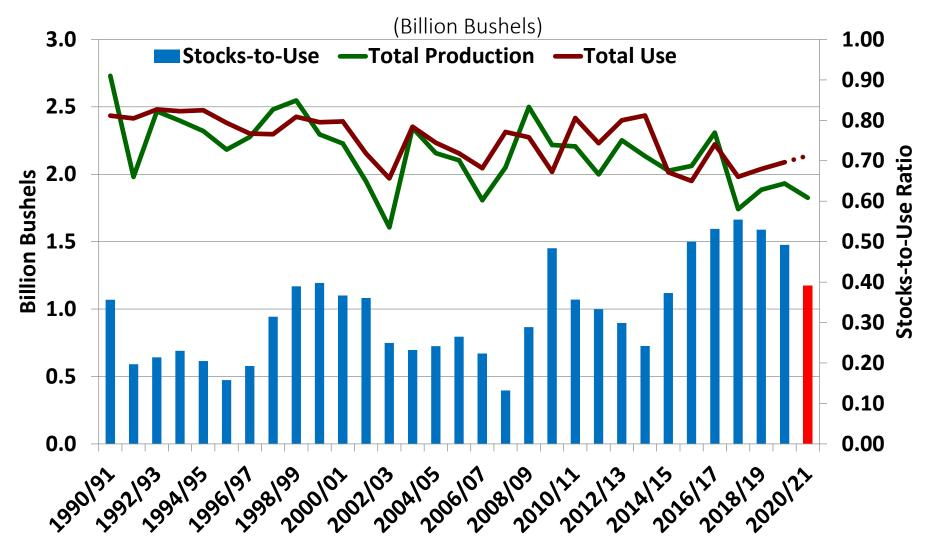
Nearby CBOT Corn Prices





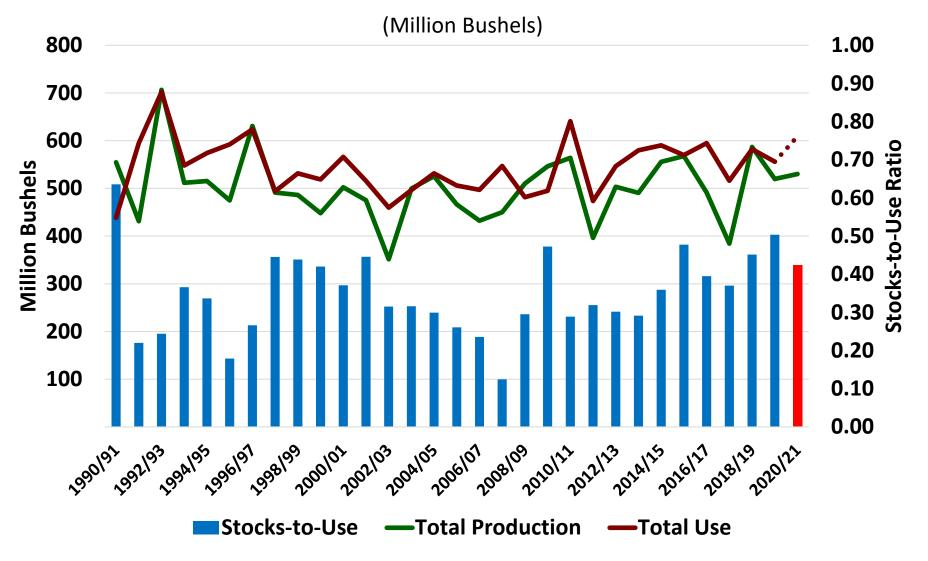
EXTENSION AGRIBUSINESS

U.S. All Wheat – Total Prod. & Use





U.S. HRSW – Total Prod. & Use



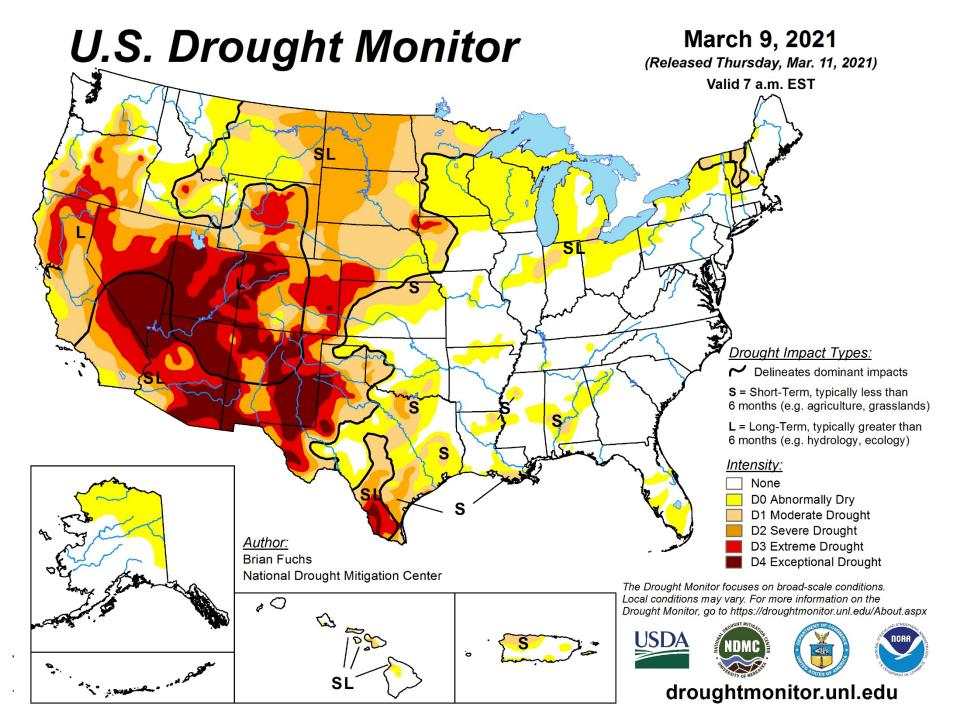


EXTENSION AGRIBUSINESS

Nearby MGEX Spring Wheat Prices







USDA – Prospective Plantings and Quarterly Grain Stocks reports

11:00 am CT Wednesday, March 31, 2021



LIVESTOCK PRICE SITUATION AND OUTLOOK

Tim Petry

Extension Livestock Marketing Economist

Tim.Petry@ndsu.edu

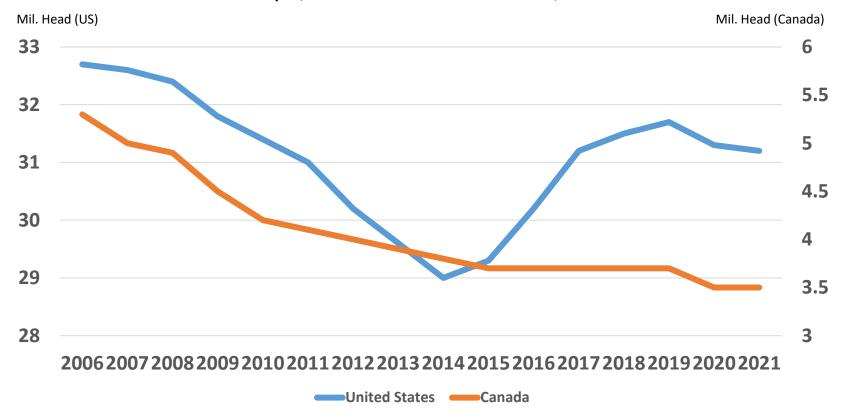
www.ndsu.edu/livestockeconomics



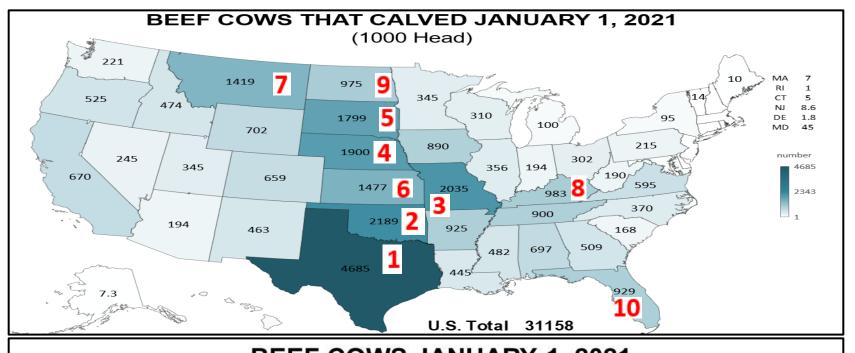


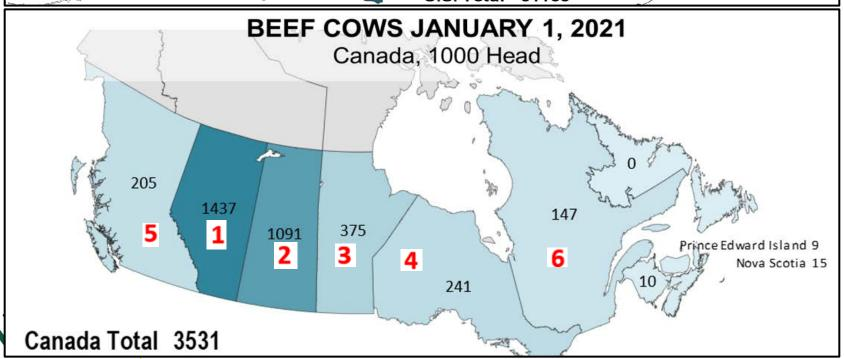
3EEF COW INVENTOR

January 1, United States and Canada, Annual

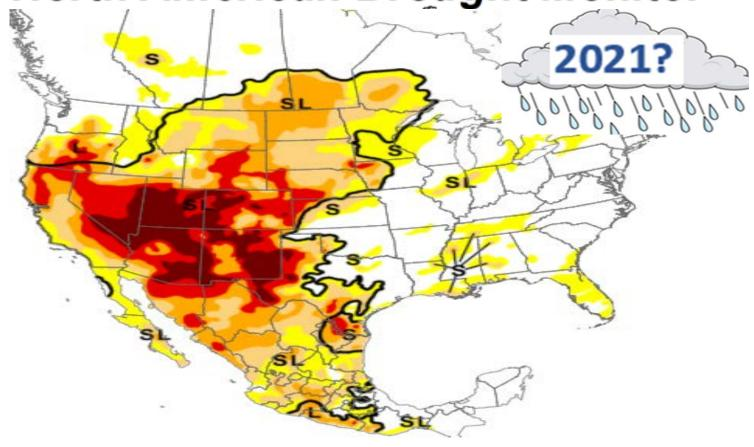








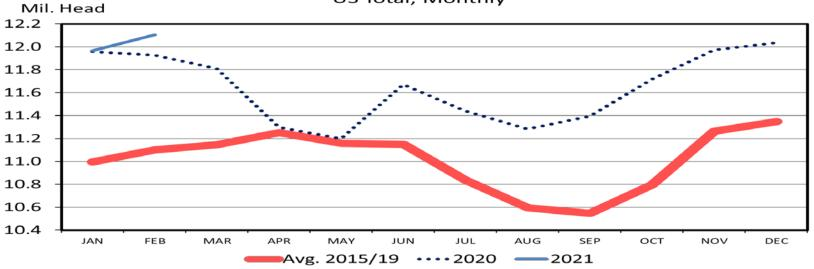
North American Drought Monitor





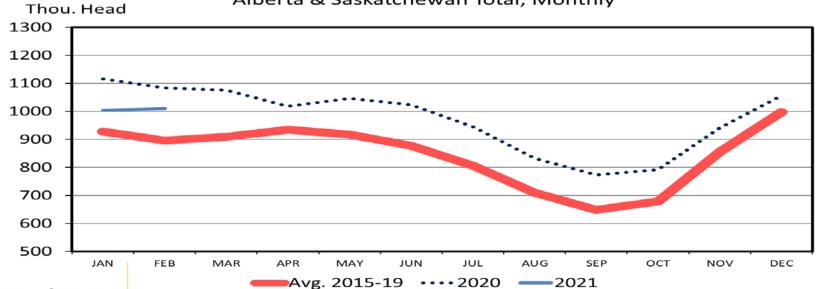
CATTLE ON FEED

US Total, Monthly



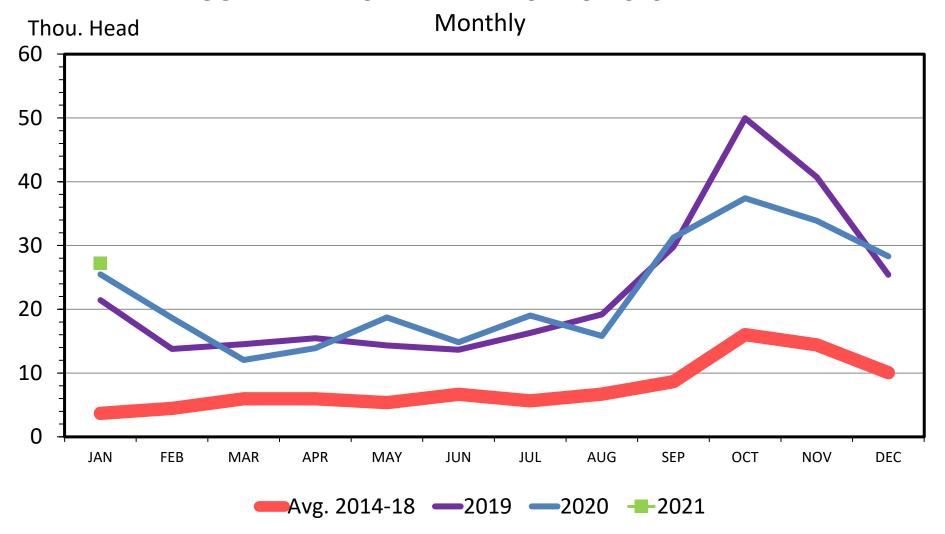
CATTLE ON FEED

Alberta & Saskatchewan Total, Monthly





US FEEDER CATTLE EXPORTS TO CANADA

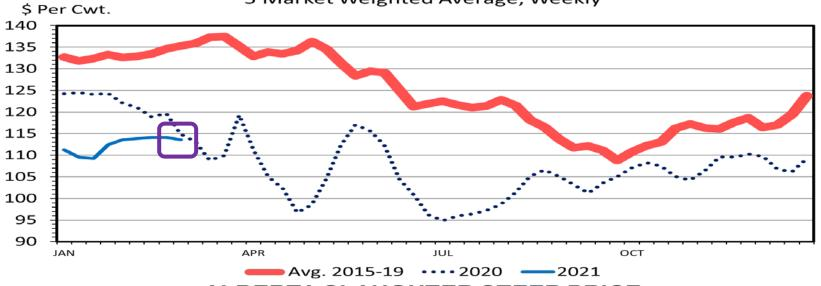




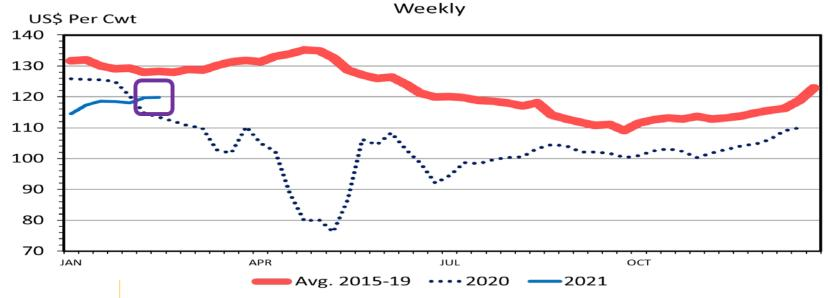
EXTENSION AGRIBUSINESS EXTENDING KNOWLEDGE >> CHANGING LIVES

SLAUGHTER STEER PRICES

5 Market Weighted Average, Weekly



ALBERTA SLAUGHTER STEER PRICE





EXTENSION AGRIBUSINESS

Farm Service Agency Deadlines

Ron Haugen

Extension Farm Management Specialist

701-231-8103

ronald.haugen@ndsu.edu







Quality Loss Adjustment Program

QLA sign up deadline extended from March 5 to April 9

Wheat protein as a quality loss to be determined





Agricultural Risk Coverage and Price Loss Coverage Program

ARC/PLC 1.4 Million farms have signed up About 81%

New FSA data just released March 8 (a little late in the game)

Deadline is March 15

ARC-CO, PLC, ARC-IC





Crop Insurance

Crop insurance sign-up deadline is March 15

This includes:

Supplemental Coverage Option (SCO)

Enhanced Coverage Option (ECO)





Non-insured Crop Disaster Assistance Program (NAP)

NAP insurance sign-up deadline is March 15

Spring planted crops and perennial forages





Conservation Reserve Program (General Sign-up)

CRP general sign-up has an indefinite deadline

Contact your FSA office





Coronavirus Food Assistance Program (CFAP)

CFAP AA "CFAP 3.0" is still under review Secretary Vilsack said a decision is several weeks away

Sign-up deadline will be set 30 days from final decision



Energy Outlook

David Ripplinger
Bioproducts/Bioenergy
Economics Specialist
701-231-5265
david.ripplinger@ndsu.edu





Corn-Ethanol Situation and Outlook

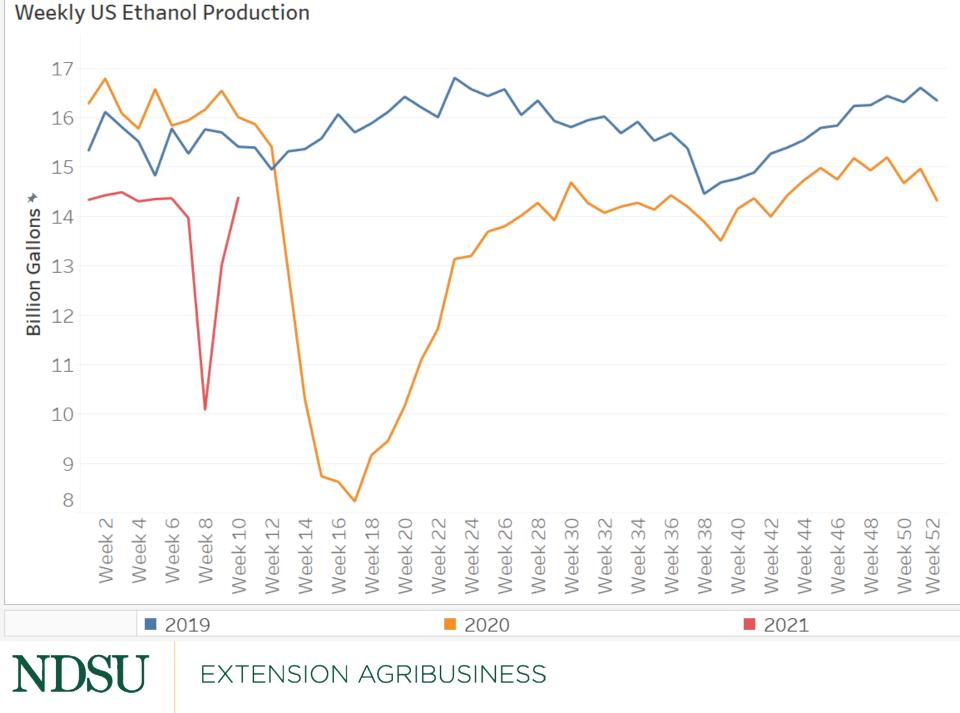
High corn prices – hurting margins

Disruptions from Texas Power Crisis impacted production

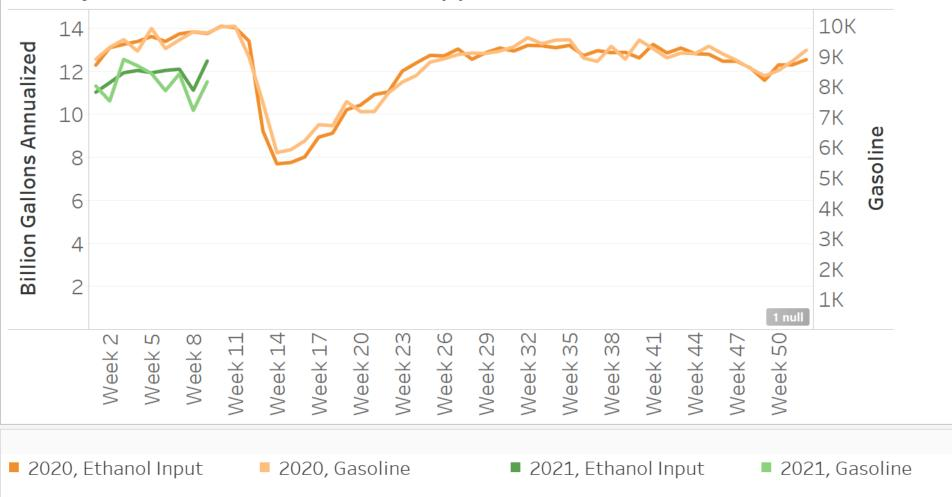
Economic recovery – increased use

Export recovery - China



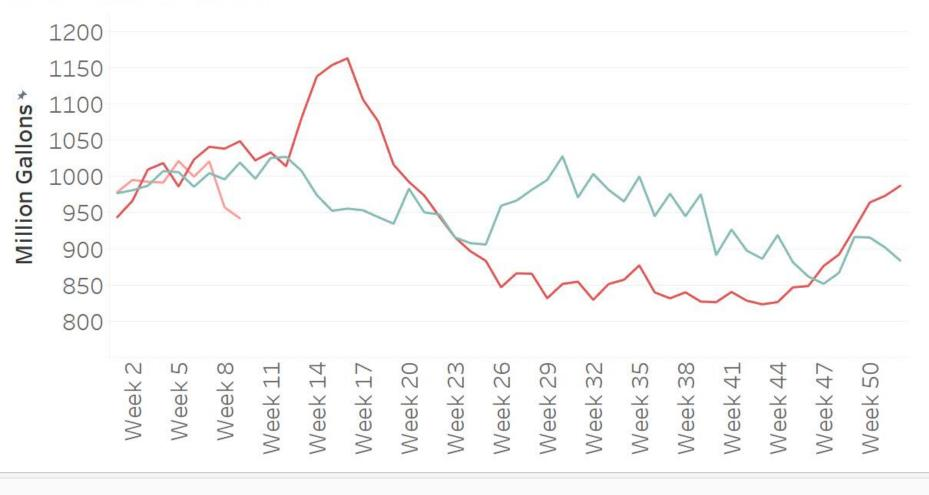


Weeky US Ethanol vs Gasoline Supplied





US Ethanol Stocks

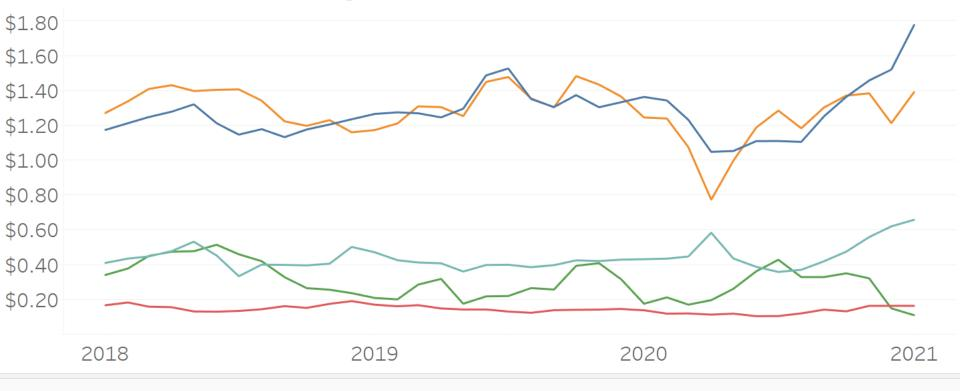




2019

2020 2021

US Corn Ethanol Crush Margins



- Corn Per Gallon
- DDGS per Gallon
- Ethanol

- Simple Crush
- Natural Gas Per Gall..



EXTENSION AGRIBUSINESS

Exclusive: Three ships carrying U.S. ethanol head to China - sources

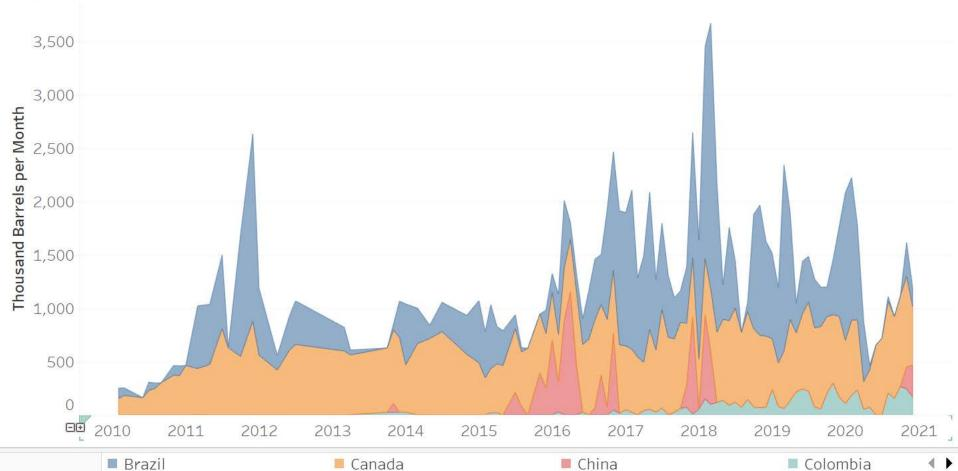


By Stephanie Kelly, Hallie Gu

4 MIN READ

¥

Top US Ethanol Export Destinations





EXTENSION AGRIBUSINESS

Please use the Q&A tool to ask questions

The next webinar is scheduled for 1 pm CT Thursday, March 11th

For the slides and recording of this webinar please visit ag.ndsu.edu/farmmanagement/outlook

NDSU does not discriminate in its programs and activities on the basis of age, color, gender expression/identity, genetic information, marital status, national origin, participation in lawful off-campus activity, physical or mental disability, pregnancy, public assistance status, race, religion, sex, sexual orientation, spousal relationship to current employee, or veteran status, as applicable. Direct inquiries to Vice Provost, Title IX/ADA Coordinator, Old Main 201, (701) 231-7708,ndsu.eoaa@ndsu.edu.

