Agricultural Market Situation and Outlook

April 10, 2020

WEBINAR BEGINS AT 12:30 P.M. CST

NDSU

EXTENSION

Agricultural Market Situation and Outlook

April 10, 2020

WELCOME!

NDSU

EXTENSION

Agricultural Market Situation and Outlook

Microphone & camera off Use Chat for questions

NDSU

EXTENSION

At the End

Q&A: Please use Chat

Feedback: 3 quick questions https://bit.ly/AgEconCOVID



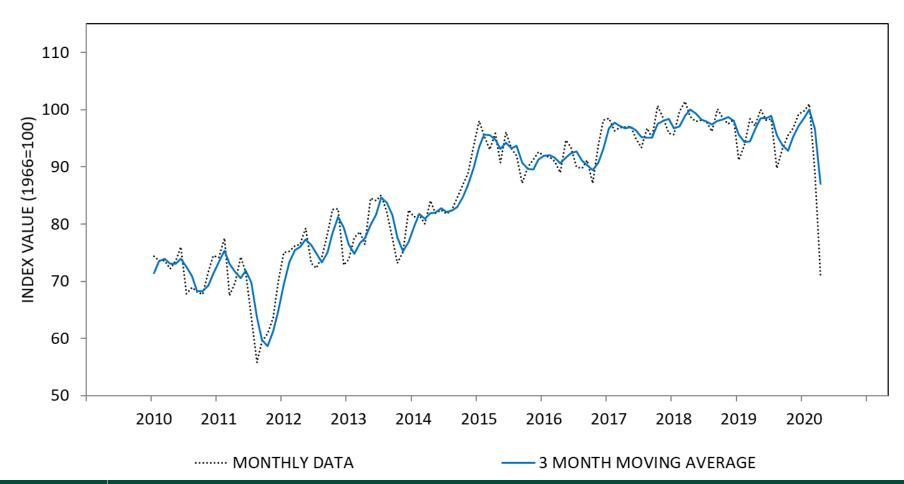
Current Economic Conditions and Industry Exposure

Bryon Parman 701-231-8248 Bryon.Parman@ndsu.edu



University of Michigan Index of Consumer Sentiment

THE INDEX OF CONSUMER SENTIMENT



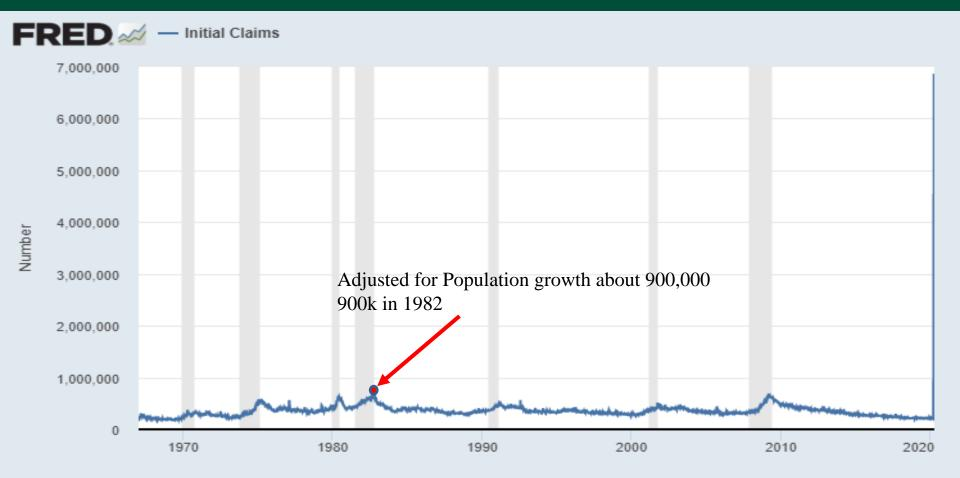
FED Announces Another 2.3 Trillion in Rescue/Stimulus

- More Liquidity via \$2.3 Trillion in Loans
 - That is \$2,300,000,000,000
 - \$600 billion "Main Street Lending Fund" for small to mid-sized businesses.
 - \$500 billion for short-term notes directly purchased from states, counties and cities
 - Will buy corporate "junk" rated bonds provided they were investment grade before March 23rd
 - Will buy highly rated new issues of CLO's and mortgage backed securities



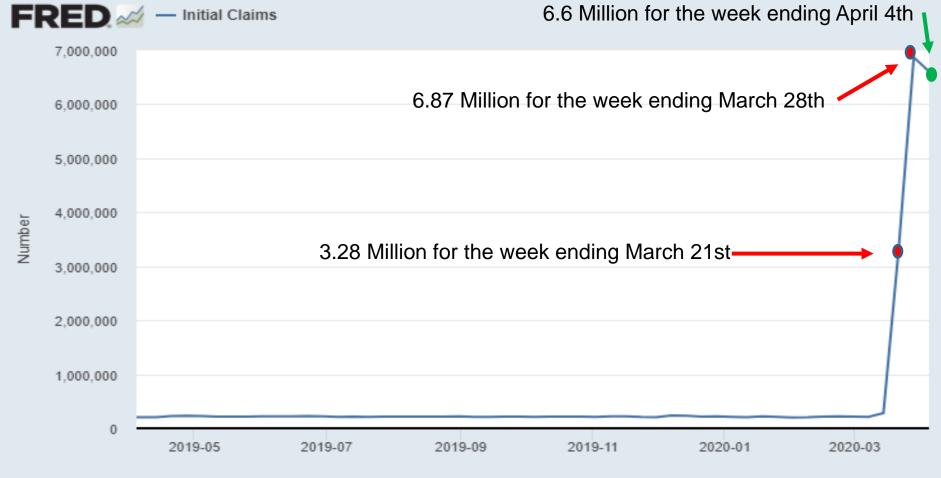
Weekly Initial Jobless Claims

1975 – Week Ending April 4th 2020



Source: U.S. Employment and Training Administration

Weekly U.S. New Jobless Claims Since April 2019

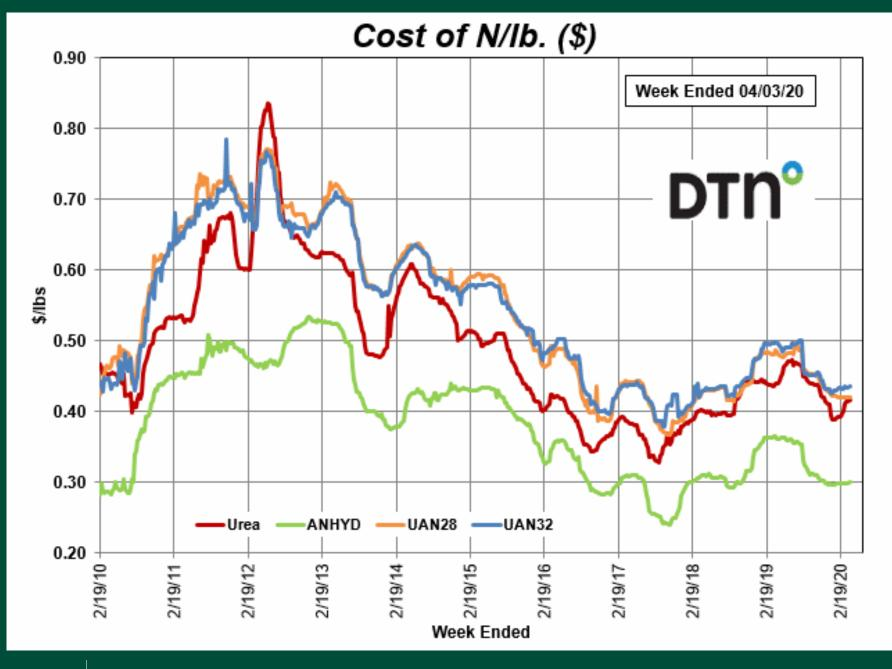


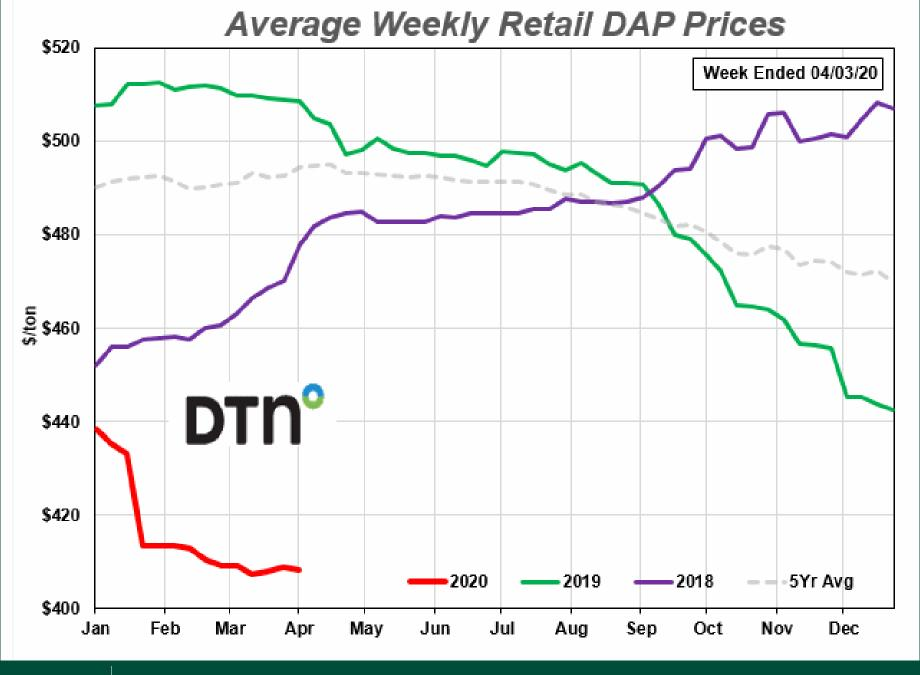
Unemployment: The Numbers

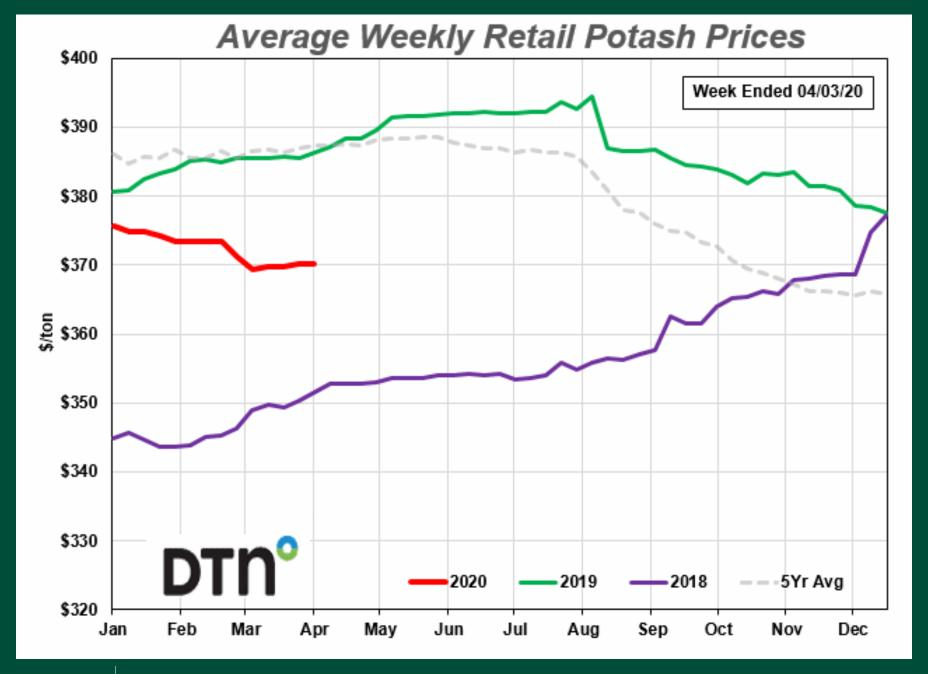
- Week Ending March 21th
 - New Unemployment 3.28 Million
- Week Ending March 28th
 - New Unemployment revised up to 6.87 Million
- Week ending April 4th
 - New Unemployment 6.6 Million
- Previously Unemployed (before Covid-19) 5.8 million
 - That yields a total of approximately 22-22.5 million unemployed
- U.S. Labor Force in February approximately 164.5 million
 - Estimated unemployment rate of about 13.7%, up from 3.5% a month ago.

Unemployment rate peaks: 2009 – 9.9% / 1982 10.8% / 1933 – 25% /

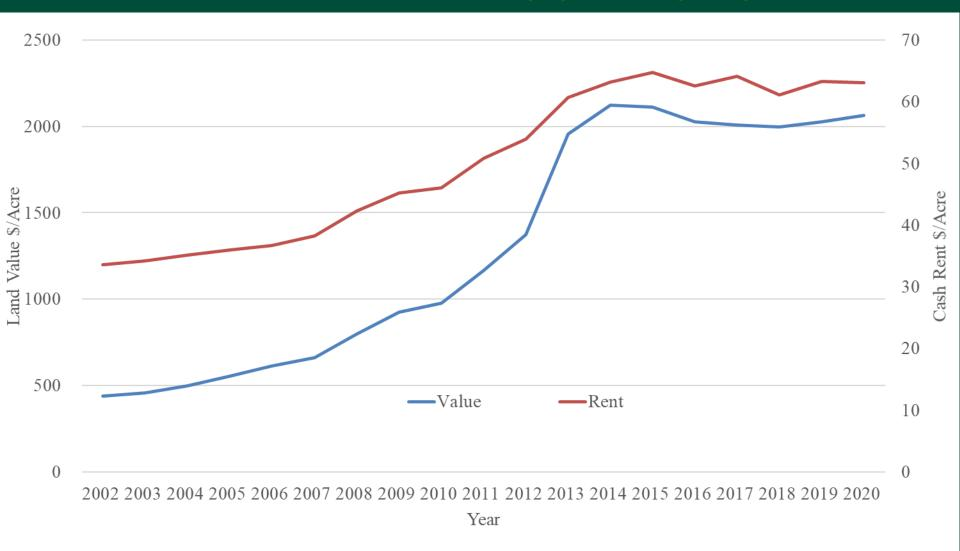




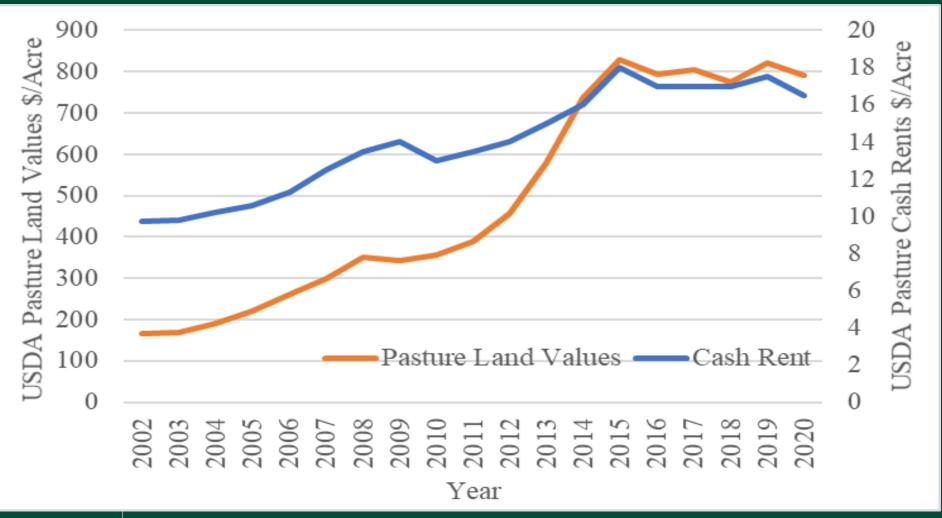




North Dakota Crop Land Values and Rents 2002-2020



ND Pasture Land Values and Rents 2002 - 2020



Land Outlook

Interest rates to remain low for the foreseeable future

- Governmental support programs for ag. will help prop up land values / rents
- Production and demand conditions will also play a role heading into the 2020-2021 marketing year
 - Consumer confidence may lag considerably



Crop Market Situation & Outlook

Frayne Olson

Crop Economist/

Marketing Specialist

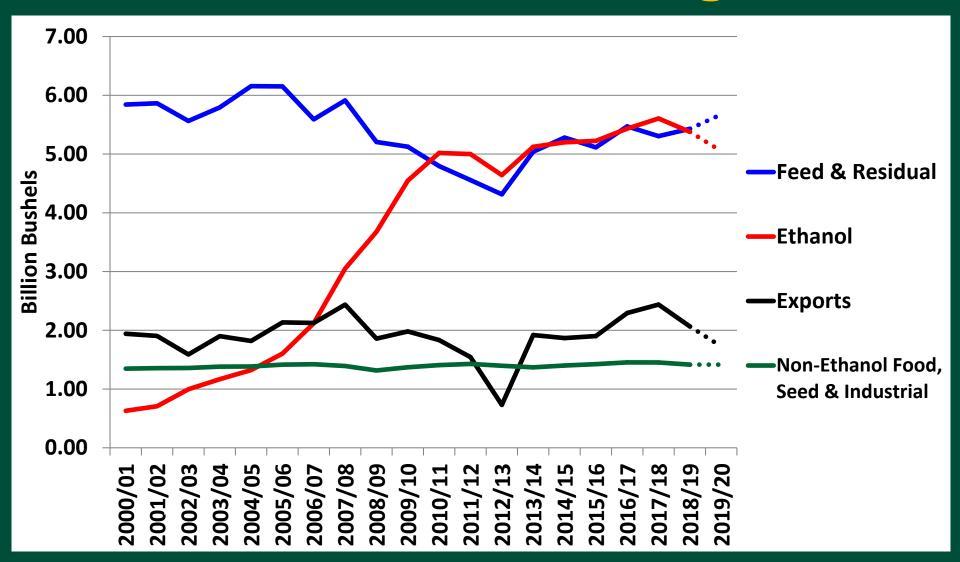
frayne.olson@ndsu.edu

701-231-7377 (o)

701-715-3673 (c)

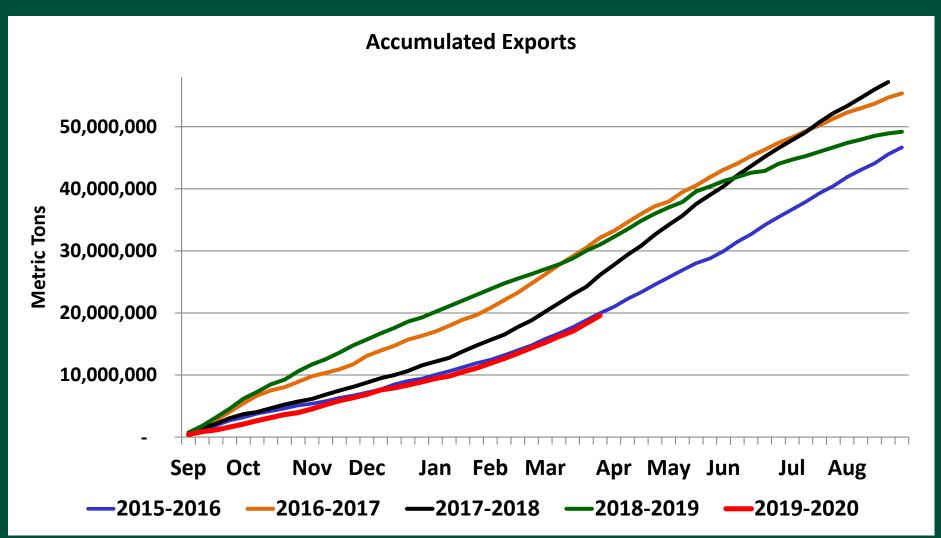


Historic Corn Usage

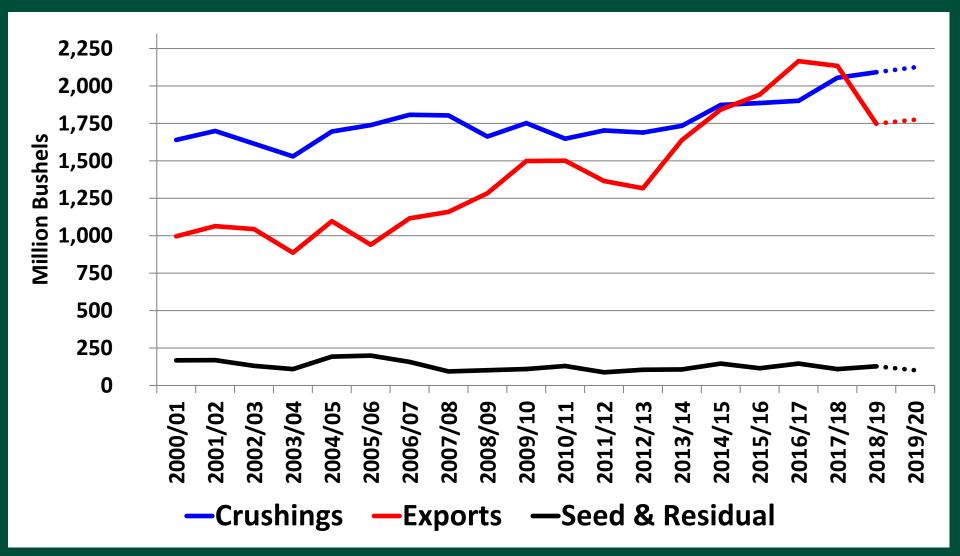


Weekly U.S. Corn Export Sales

(09/03/2015 - 04/02/2020)

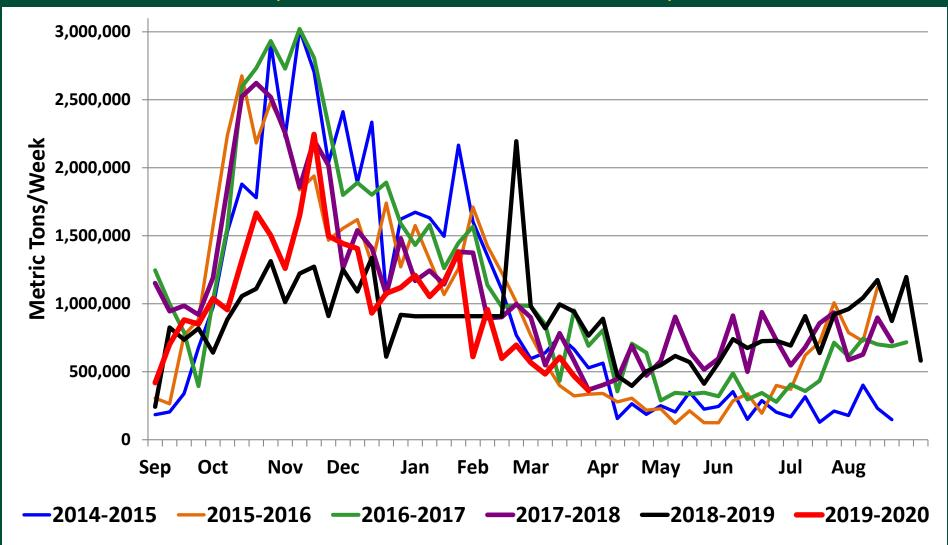


Historic Soybean Usage

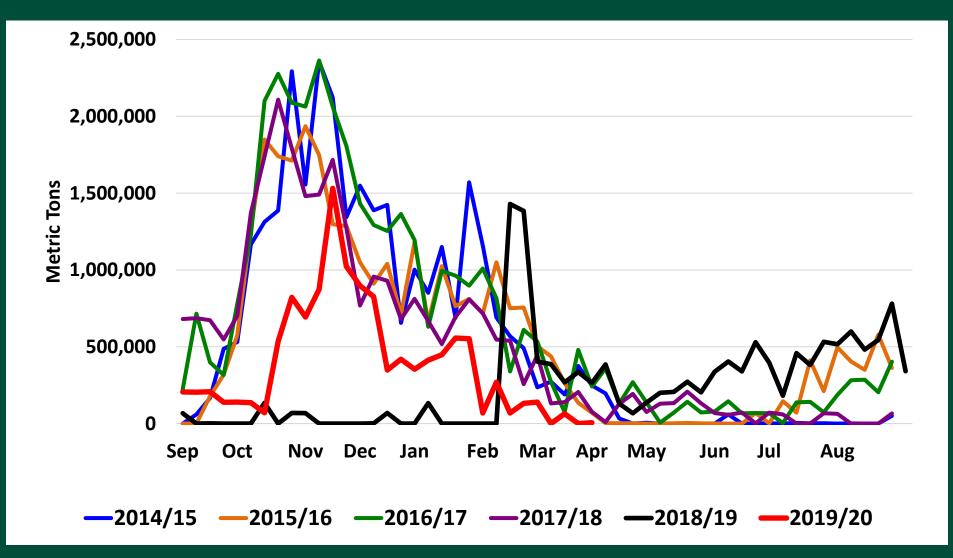


Weekly U.S. Soybean Exports

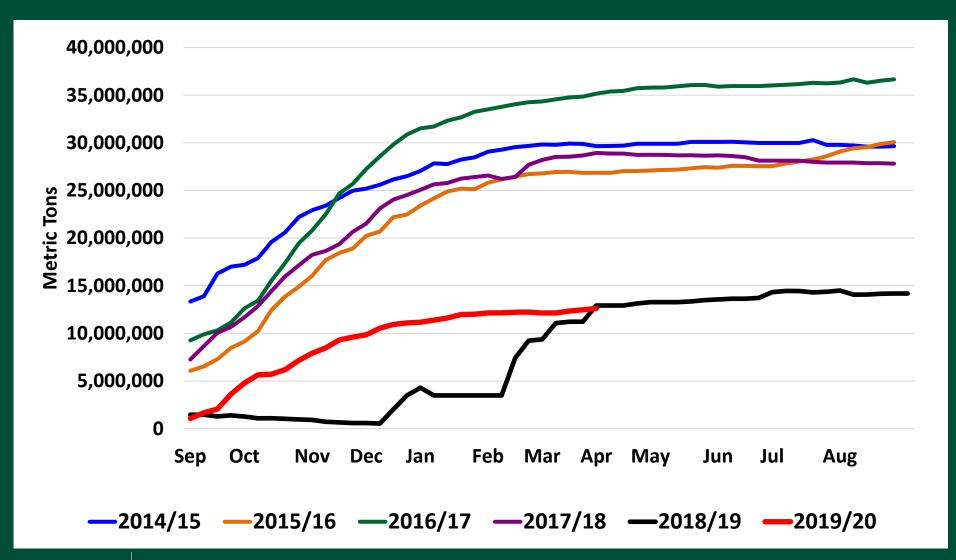
(09/01/2013 - 04/02/2020)



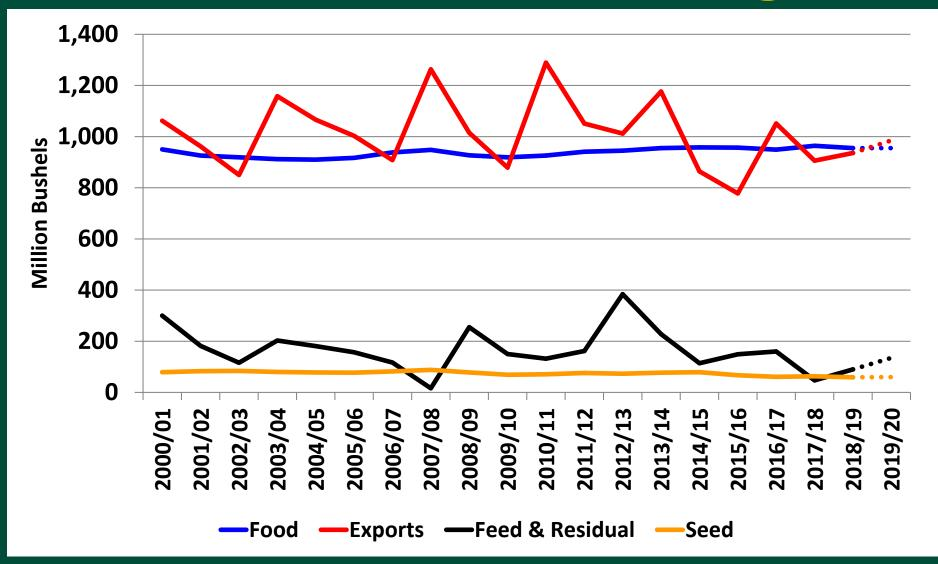
Weekly U.S. Soybean Export Sales to China (09/01/2014 – 04/02/2020)



Weekly U.S. Soybean Total Commitments by China (09/01/2014 – 04/02/2020)

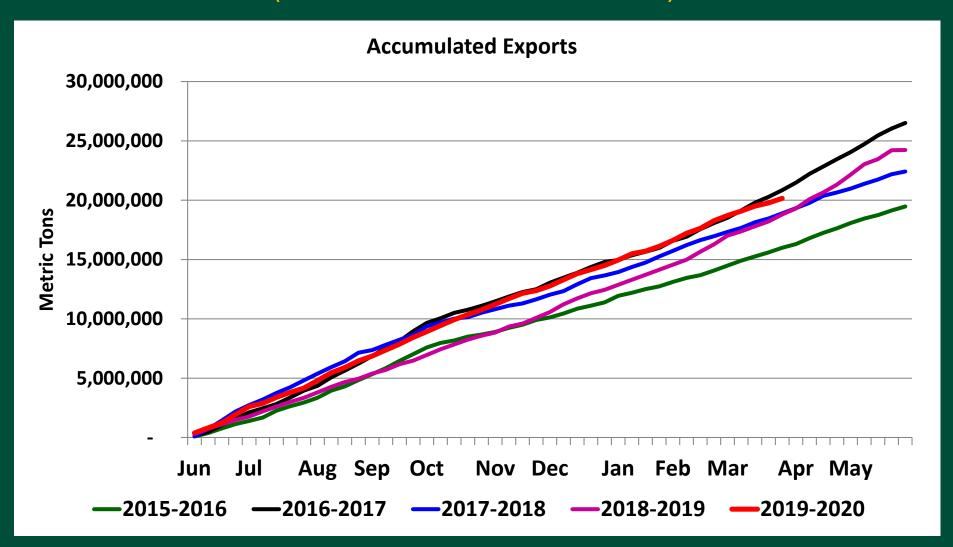


Historic All Wheat Usage



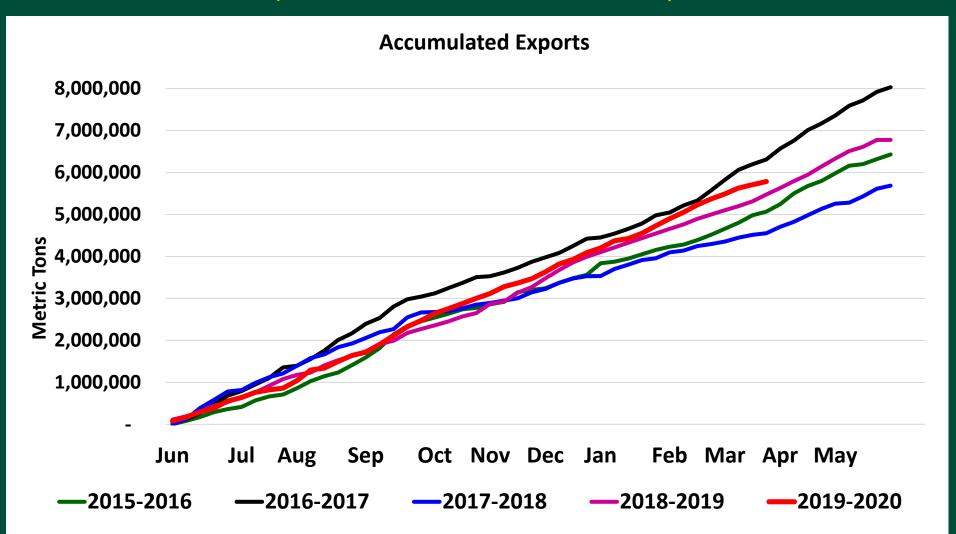
Weekly U.S. All Wheat Export Sales

(06/04/2015 - 04/02/2020)



Weekly U.S. HRSW Export Sales

(06/04/2015 - 04/02/2020)





Top 3 U.S. Export Destinations in 2018/19 MY

(1,000 Metric Tons)

	Corn	Soybean	All Wheat	Hard Red Spring Wheat
Largest Buyer	Mexico	China	Philippines	Philippines
	(15,461)	(13,370)	(3,047)	(1,760)
Second Largest	Japan	Mexico	Mexico	Japan
Buyer	(12,632)	(4,918)	(3,034)	(864)
Third Largest Buyer	Columbia	Egypt	Japan	Taiwan
	(4,672)	(2,705)	(2,695)	(624)
Total 2018/19 Sales	49,202	46,770	24,232	6,778
Market Concentration of Top 3 Buyers	66%	45%	36%	48%

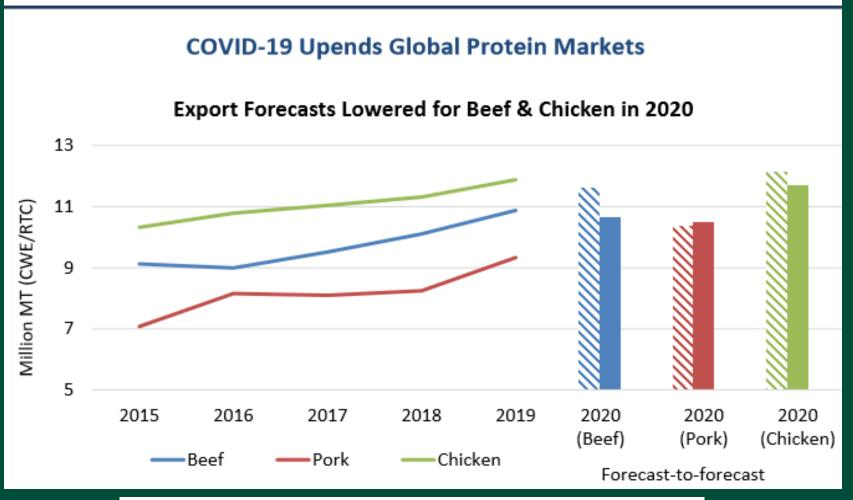
Livestock Price Situation and Outlook

Tim Petry
Extension Livestock
Marketing Economist
Tim.Petry@ndsu.edu
www.ndsu.edu/
livestockeconomics



Livestock and Poultry: World Markets and Trade





https://apps.fas.usda.gov/psdonline/circulars/livestock_poultry.pdf



World Agricultural Supply and Demand Estimates

Report of April 9, 2020

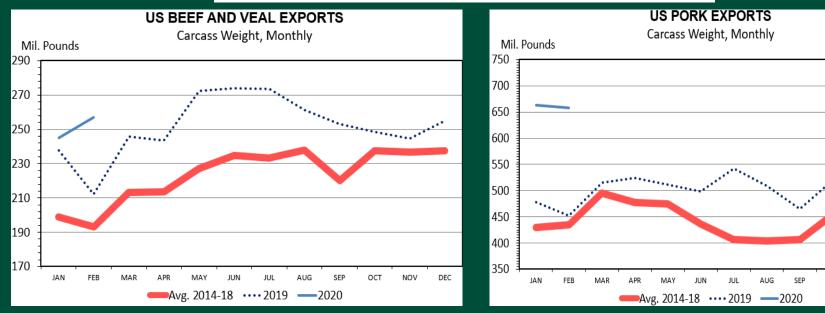
U.S. Meat Trade

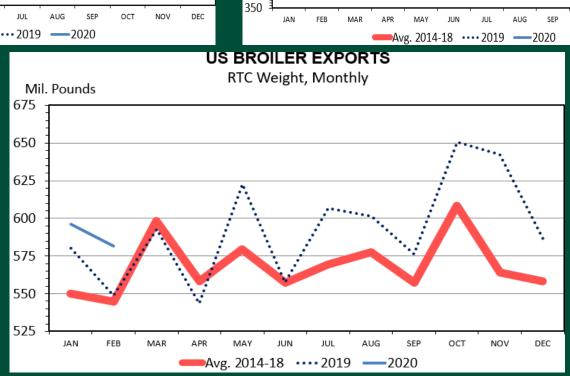
Million Pounds

	2019	2020	Change fi	rom Change from			
ltem	n estimate	forecast	March 1	10 2019			
		Exports					
Beef	3,022	3,160	-1	05 138			
Pork	6,321	7,475	-2	75 1,154			
Broilers	7,109	7,230		00 121			

nttps://www.usda.gov/oce/commodity/wasde/

www.ers.usda.gov/data-products/livestock-and-meat-international-trade-data/

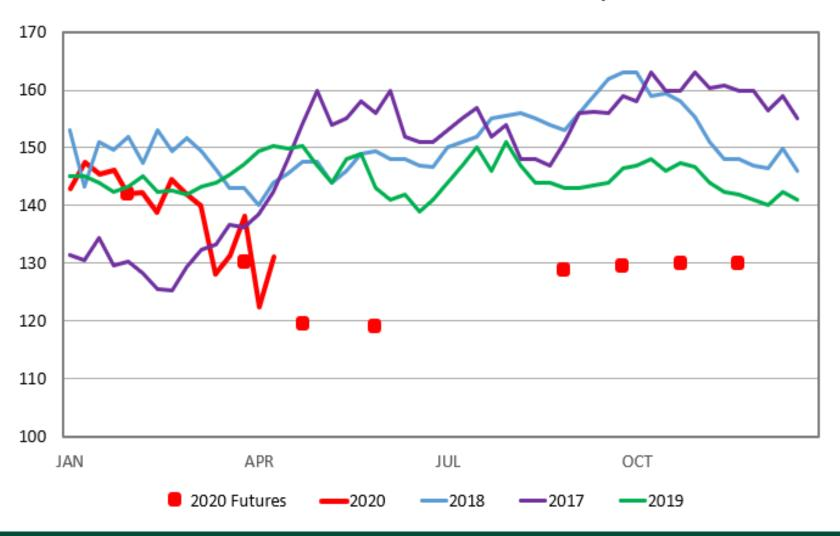




DEC

MED. & LRG. #1 FEEDER STEER PRICES

750-800 Pounds, N.D., Weekly



Ag-Energy Situation and Outlook

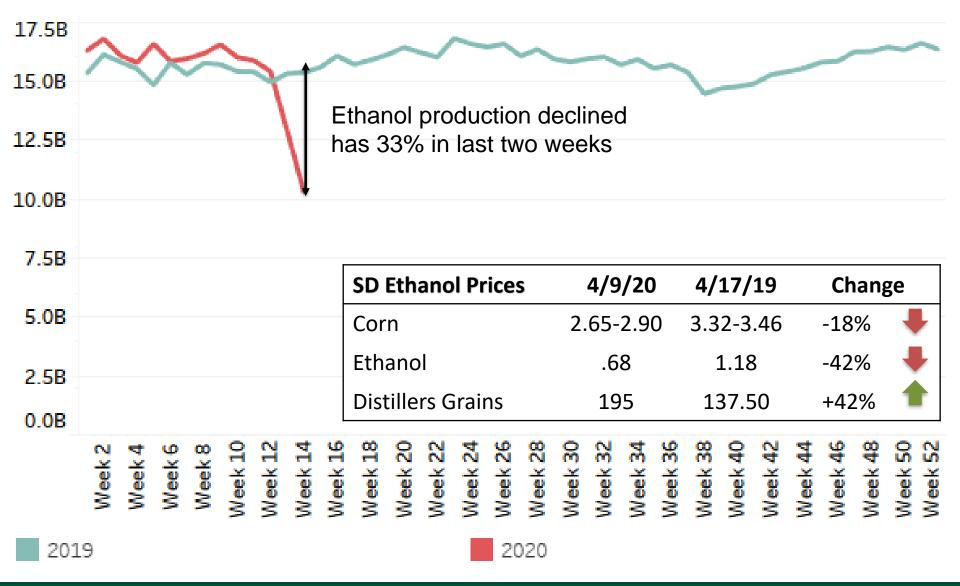
David Ripplinger
Bioproducts/Bioenergy
Economics Specialist
david.ripplinger@ndsu.edu



Situation

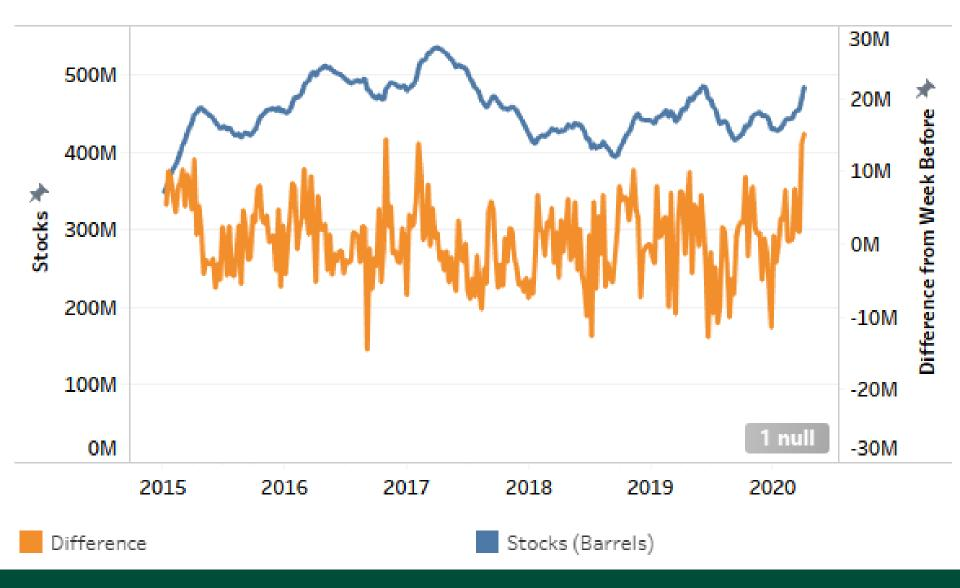
- Rapid decline in gasoline use, ethanol use, and ethanol reduction
- Additional reductions are needed
- 40% reduction in 2Q gasoline use (EIA)
- Storage crisis looms

US Corn-Ethanol Production Year over Year

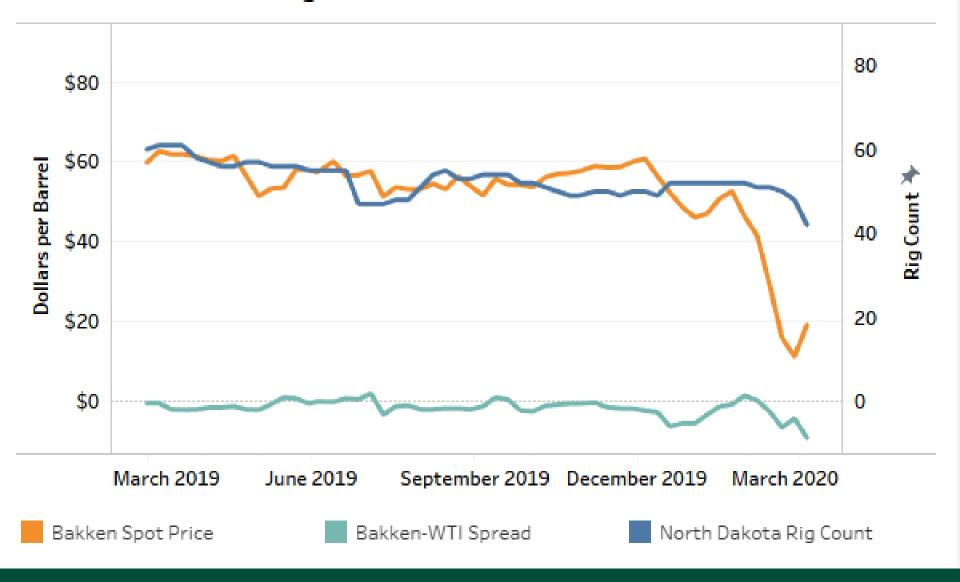




US Commercial Crude Oil Stocks



ND Oil Price and Rig Count



Data: EIA, Flint Hils Resources, Baker Hughes Calculations: NDSU Extension



Q&A: Please use Chat

Feedback: 3 quick questions https://bit.ly/AgEconCOVID

Recording & More Info:

www.ag.ndsu.edu/extension/economics www.ag.ndsu.edu/alerts/coronavirus

