Agricultural Market Situation and Outlook

WELCOME!

May 29, 2020



Use the Q&A tool to ask questions

After the webinar you'll be invited to complete a short survey



Outline for a COVID-19 Crop Marketing Plan

Frayne Olson

Crop Economist/ Marketing Specialist

frayne.olson@ndsu.edu

701-231-7377 (o)

701-715-3673 (c)





Crop Marketing is a Challenge!

- Based upon what we know today, we are trying to predict the future.
- No one can consistently predict the future!
 - We are all "playing the odds"; what is most likely.
 - Farm managers, processors, elevators, exporters, importers,...
- Give yourself a break!
 - Time and effort can improve the odds of making better marketing decisions.



Common Problems for Crop Marketing Plans

- Many farm managers use the "I'll wing it" method of marketing.
- "Constraints" are often used to make sales:
 - On-farm storage limits
 - Cash flow requirements (loan or rent payments)
 - Income tax considerations
- Trying to "hit the high" in the market rather than making <u>targeted</u> sales.



Mechanics of a Marketing Plan

- Set pricing objectives.
- Set timing objectives.
- Choose the correct marketing tool.
- Monitor market conditions.
- Update or modify when needed.
- Implement!

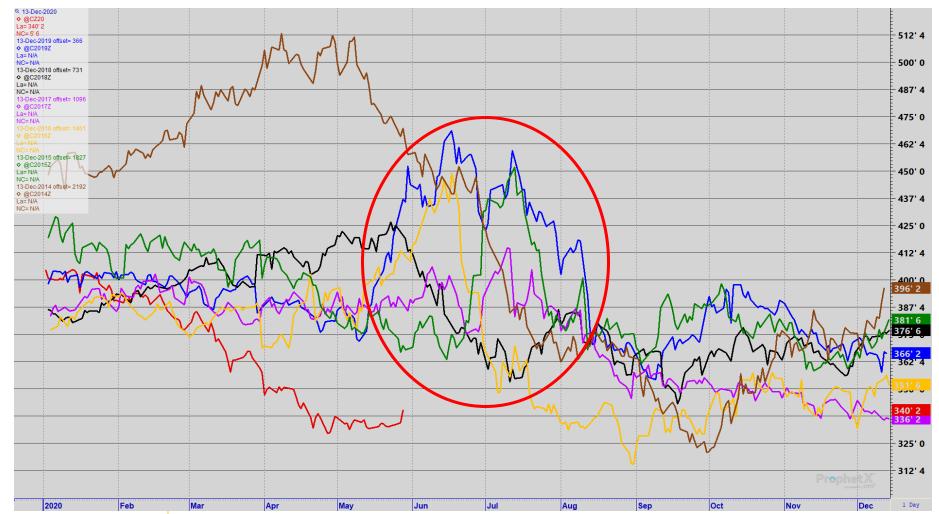


What Could Change Current Market Psychology?

- Weather concerns impacting yields and quality:
 - Wheat Winter wheat harvest progress in July
 - Corn Pollination in July
 - Soybeans Pod filling in August
 - Brazilian safrinha corn filling (May)
 - Black Sea winter wheat harvest (July)
- Ethanol production and consumption (weekly)
- Export sales (weekly):
 - U.S. China Phase One Agreement
 - Economic recovery in Mexico, Japan, China and South Asia

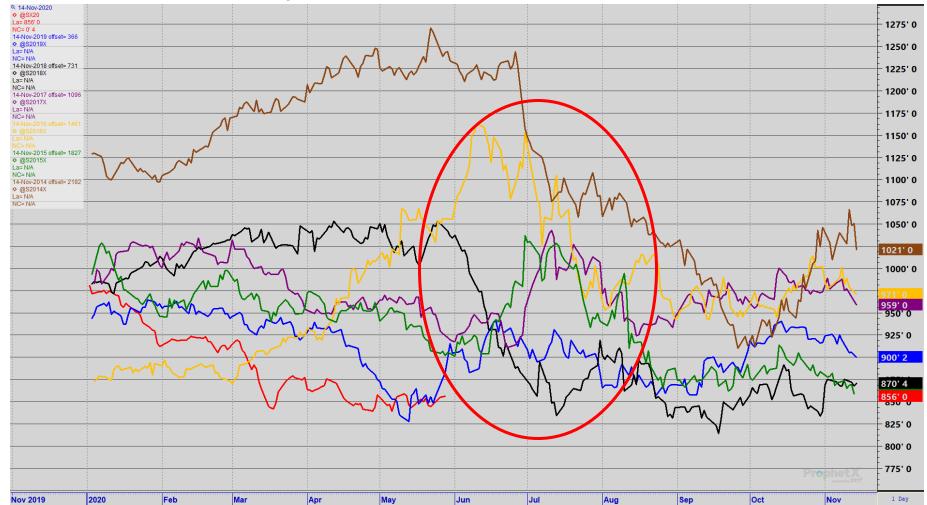


Review of Seasonal Price Patterns: Corn – Dec. CBOT



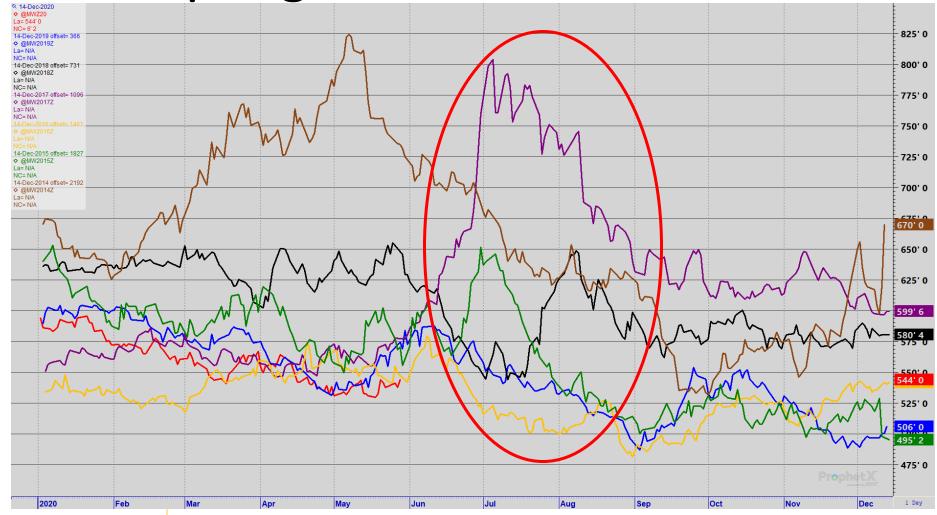


Review of Seasonal Price Patterns: Soybean – Nov. CBOT



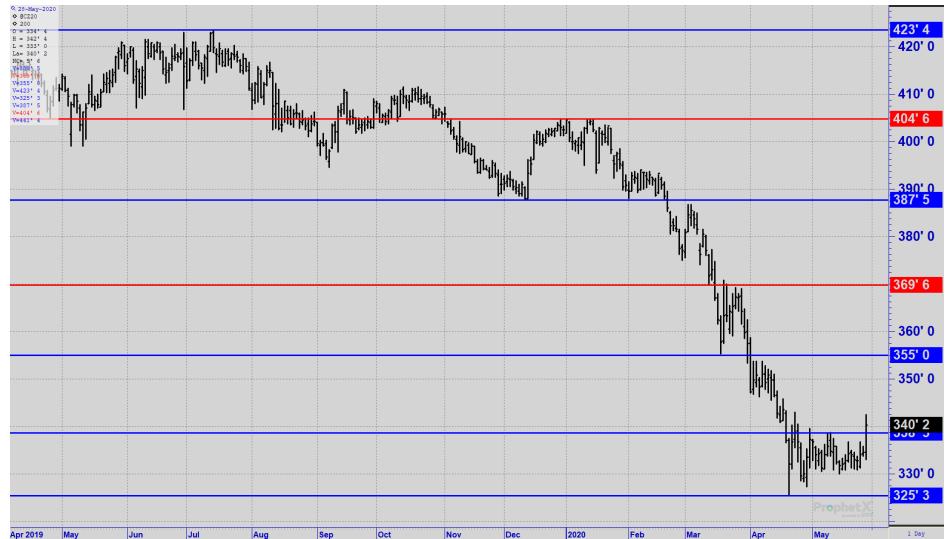


Review of Seasonal Price Patterns: Spring Wheat – Dec. MGEX





Setting Price Targets: Corn – Dec. CBOT



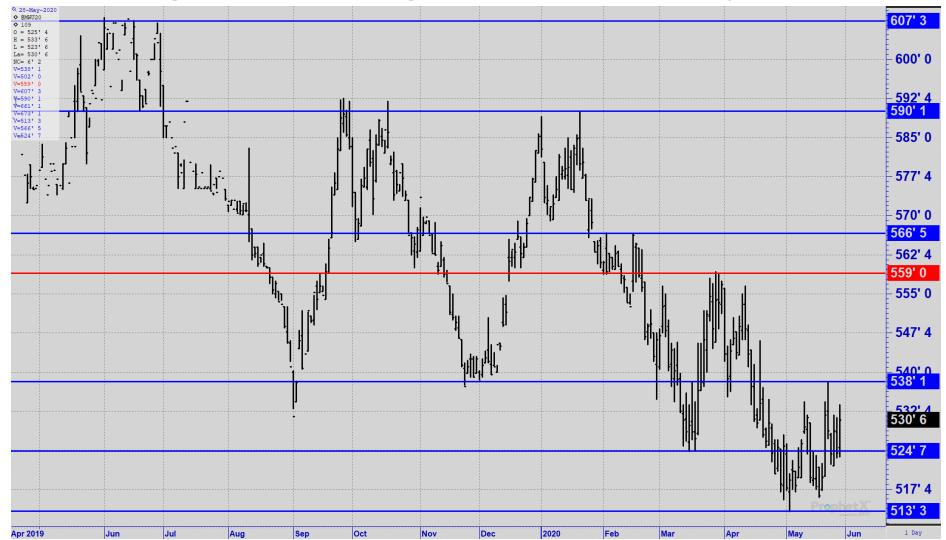


Setting Price Targets: SB — Nov. CBOT





Setting Price Targets: HRS – Sep. MGEX





Core Questions?

- What "new" development will occur in the markets to increase prices?
 - What will make buyers nervous enough to pay a higher price?
- What are the odds (probability) that this will happen?



LIVESTOCK PRICE SITUATION AND OUTLOOK

Tim Petry

Extension Livestock Marketing Economist

Tim.Petry@ndsu.edu

www.ndsu.edu/livestockeconomics





USDA-NDFSA/NDSU EXTENSION CFAP Webinar June 4, 11 CDT

To register for the webinar, visit https://www.ag.ndsu.edu/farmmanagement.

A single CFAP payment will be made to livestock producers, but it is based on the sum of two distinct components:

- (1) a payment for livestock marketed between January 15, 2020, and April 15, 2020, and
- (2) a payment for the highest inventory of unpriced livestock between April 16, 2020, and May 14, 2020.

In both cases, the number of head are multiplied by the relevant payment rate in Table 2.

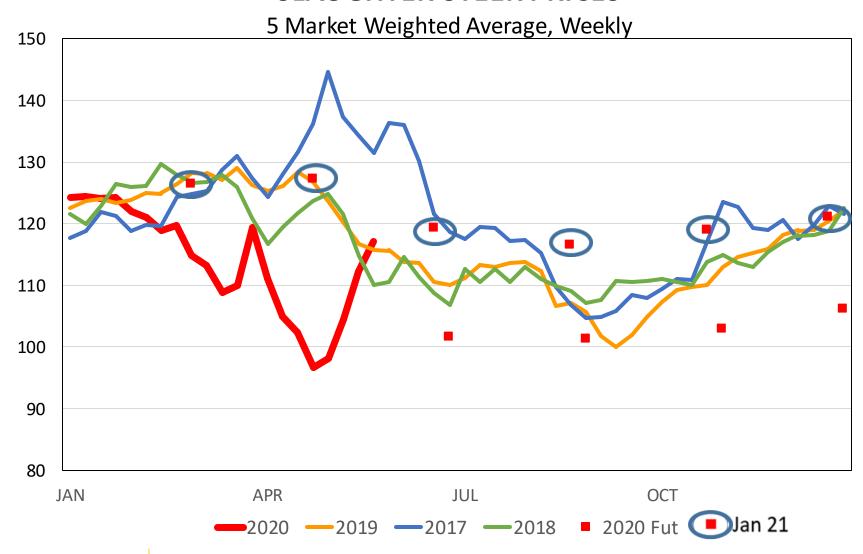
Table 2. Payment Rates for Livestock.

Commodity	Unit	CARES Act Payment Rate (\$/unit)	CCC Payment Rate (\$/unit)
Slaughter cattle—mature cattle	head	\$92	\$33
Slaughter cattle—fed cattle	head	\$214	\$33
Feeder cattle less than 600 pounds	head	\$102	\$33
Feeder cattle 600 pounds or more	head	\$139	\$33
All other cattle	head	\$102	\$33
Pigs	head	\$28	\$17
Hogs	head	\$18	\$17
Lambs and yearlings	head	\$33	\$7

Source: Coronavirus Food Assistance Program Final Rule (https://www.farmers.gov/sites/default/files/documents/CFAP%20Final%20Rule.pdf)



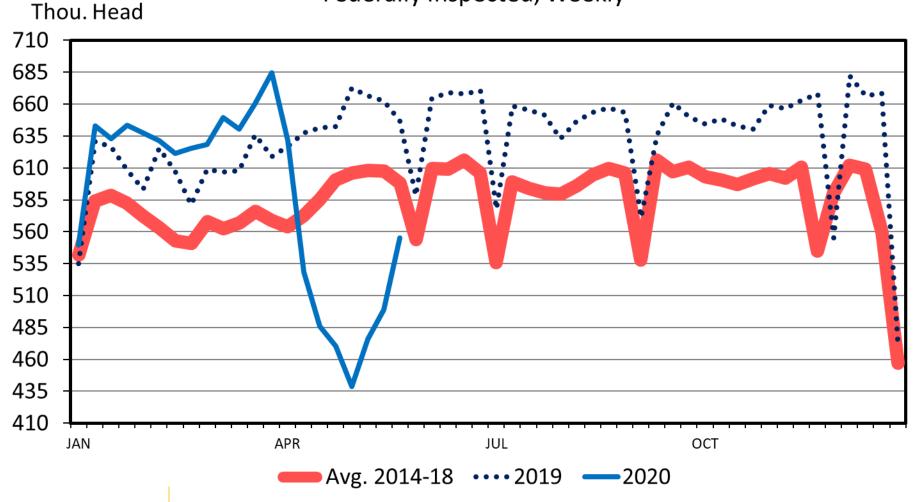
SLAUGHTER STEER PRICES



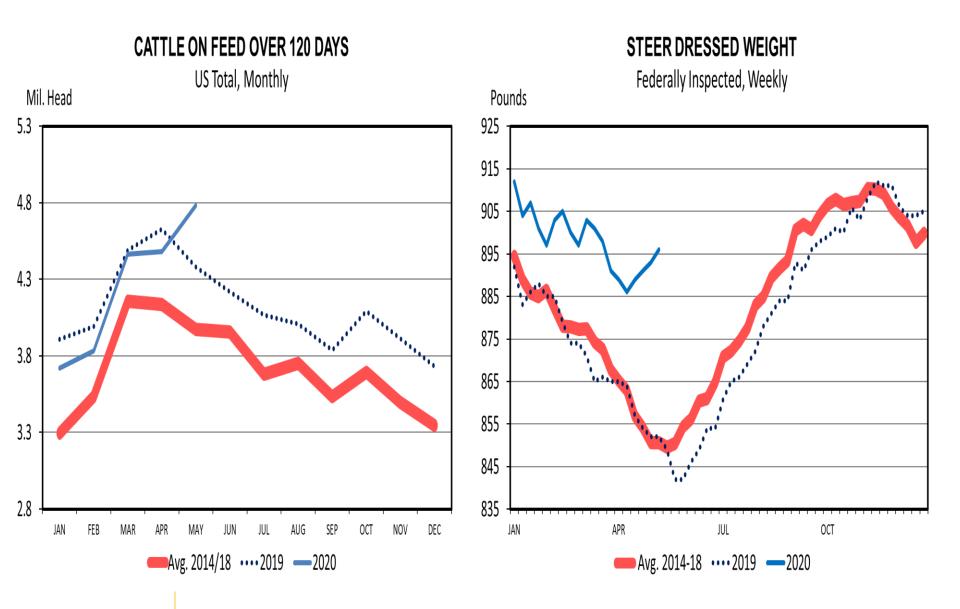


CATTLE SLAUGHTER

Federally Inspected, Weekly











North Dakota Weekly Cattle Auction Summary AMS Livestock, Poultry, & Grain Market News North Dakota Dept of Ag Mrkt News

Fri May 29, 2020

	Current Week	Current Week Last Reported Last Yea 5/18/2020	
Total Receipts:	1.195	3.172	

STEERS - Medium and Large 1 (Per Cwt / Actual Wt)

Head	Wt Range	Avg Wt	Price Range	Avg Price
6	517	517	174.00	174.00
12	600-606	603	143.00-153.00	147.98
110	701-716	714	144.00-152.00	150.71
81	787-788	787	135.00-136.25	136.10
74	827-832	831	134.00-136.25	135.98
10	867	867	128.50	128.50
8	966	966	117.00	117.00

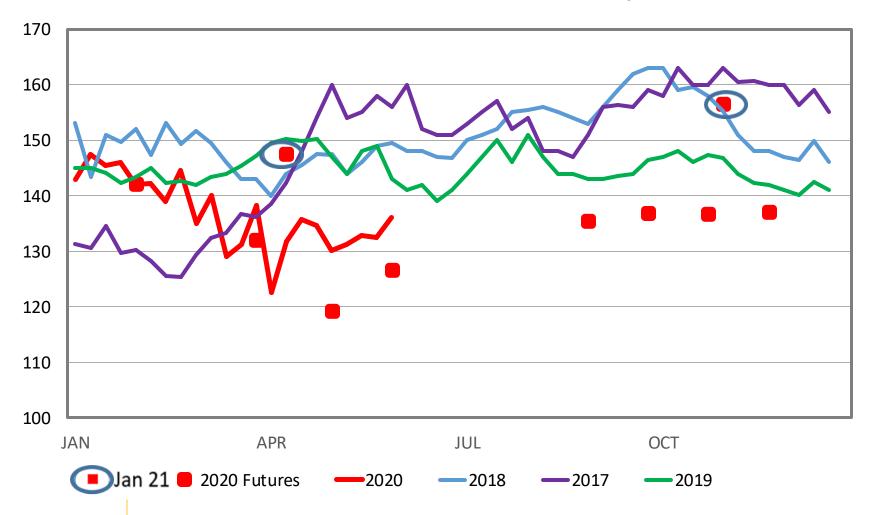
HEIFERS - Medium and Large 1 (Per Cwt / Actual Wt)

Head	Wt Range	Avg Wt	Price Range	Avg Price	
9	331	331	161.00	161.00	
10	461	461	152.00	152.00	
53	585-597	595	133.50-145.00	142.65	
8	601	601	137.00	137.00	
77	673	673	141.00	141.00	
135	716-735	725	131.50-134.50	133.92	
15	760	760	129.00	129.00	Replacement
15	828	828	127.00	127.00	Replacement
13	878	878	107.50	107.50	
16	959	959	103.75	103.75	



MED. & LRG. #1 FEEDER STEER PRICES

750-800 Pounds, N.D., Weekly






Payroll Protection Program (PPP) Loan Forgiveness Updates

Ron Haugen

Extension Farm Management Specialist

701-231-8103

ronald.haugen@ndsu.edu





How will employment decisions affect my PPP loan forgiveness?

Those who have taken PPP loans under the CARES
 Act face an eight-week deadline to use the full
 amount of the PPP proceeds in order to obtain full
 loan forgiveness.



If an employee is laid off, offered re-hire, and declines the offer, does that affect my PPP loan forgiveness?

NO. Rules exclude laid-off employees from the CARES Act's loan forgiveness reduction calculation who fit the following criteria:

- the borrower offered to rehire the employee for the same salary/wages and same number of hours;
- the borrower must have made a good faith, written offer of rehire;
- the offer was rejected by the employee;
- the borrower has maintained records documenting the offer and the employee's rejection; and
- the borrower informed the applicable state unemployment insurance office of the rejected offer of reemployment within 30 days of the employee's rejection.



If an employee resigns, does that count against PPP loan forgiveness?

 NO. Employee reductions caused by voluntary employee resignation do not reduce the borrower's loan forgiveness.



If I have to terminate an employee for cause, does that count against PPP loan forgiveness?

 NO. The PPP Loan Forgiveness Application and IFR clarify that employee reductions caused by terminating employees for cause do not reduce the borrower's loan forgiveness.



If an employee goes out on an unpaid leave—at the employee's request—does that count against PPP loan forgiveness?

 PROBABLY NOT. While the PPP Loan Forgiveness application and IFR do not explicitly address unpaid leave, the guidance clarifies that employee reductions caused by an employee voluntarily requesting and receiving a reduction of their hours do not reduce the borrower's loan forgiveness. Borrowers are not be penalized for changes in employee headcount that are the result of employee actions and requests.



Takeaways

- The SBA and Treasury are not interested in forcing employment relationships that are not desired by both parties. They take a common-sense, reasonable approach to employee reductions that further the goals of the PPP.
- Documentation Very Important!



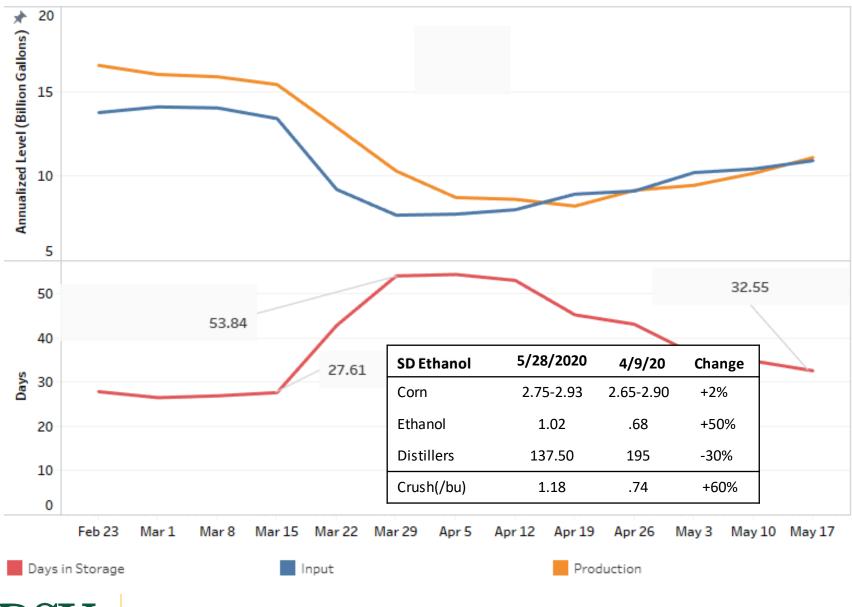
Biofuel Situation

David Ripplinger
Bioproducts/Bioenergy
Economics Specialist
701-231-5265
david.ripplinger@ndsu.edu





US Ethanol Production, Input, and Days in Storage



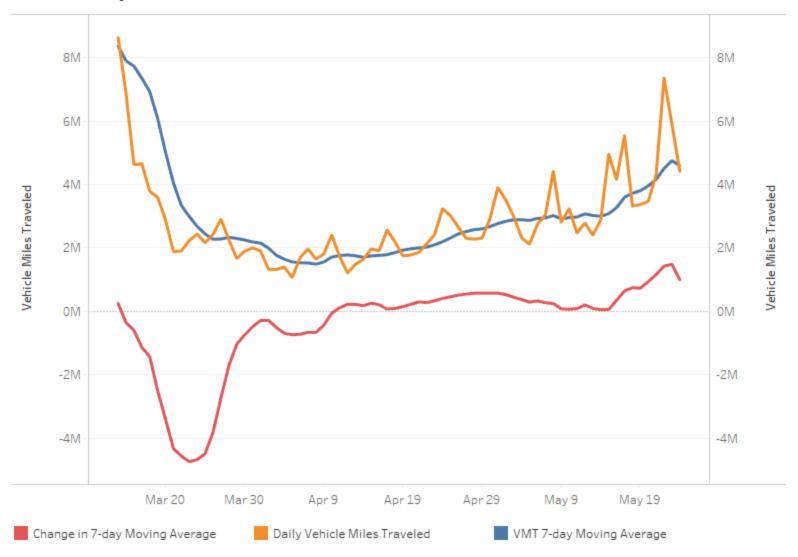


EXTENSION AGRIBUSINESS

Data: EIA, USDA/AMS

Calculations: NDSU Extension

Cass County North Dakota Vehicle Miles Traveled





EXTENSION AGRIBUSINESS Data: Str

Data: Streetlight Data
Calculations: NDSU Extension

CFAP Webinar

Hosted by NDSU Extension and the USDA/Farm Service Agency

11 am Thursday, June 4

- General program and automation
- Specialty and value loss crops
- Nonspecialty crops and wool
- Livestock and dairy
- Payment limitation and compliance

ag.ndsu.edu/farmmanagement



Use the Q&A tool to ask questions

After the webinar you'll be invited to complete a short survey

Recording and Additional Information www.ag.ndsu.edu/extension/economics www.ag.ndsu.edu/alerts/coronavirus

